
Catalog

Ersa soldering irons, soldering and desoldering stations, solder fume extractions, hybrid rework equipment and accessories









Our Vision

Our competitive lead in technology optimizes quality, costs and delivery service in our customers' production process.

Our Mission

- Our products serve to optimize manufacturing processes used in production environments.
- The requirements of our customers are the measure for our actions.
- We are a global player with a singular product range.
- We are a member of a strong, diversified group of companies, and draw from this extensive synergy potentials.
- As a family enterprise, we place as much emphasis on achieving adequate growth of our equity and a reasonable return on our investment, as we do on sustainably securing the jobs of our employees.



Contents

Soldering irons and sets

Universal soldering irons
Ersa 15+/25+/35+6
Miniature soldering irons
Minor S, Minityp S 7
Micro/universal soldering iron
Multitip series, TIP 260
Multi-Pro, Ersa 30 S
Standard soldering irons
Ersa 50 S/80 S/150 S 8
Standard soldering irons
Ersa 200 – Ersa 550 8
High-speed soldering irons
Multi-Sprint, PTC 70, Multi-TC 9
Gas soldering irons
Independent 75/130

Solder baths

Mini solder bath, static solder baths	12
RA 4500 D temperature regulator	12
Temperature sensor	12

Soldering stations

Soldering stations

RDS 8014
ANALOG 60/ANALOG 60 A 13
DIGITAL 2000 A

i-CON soldering/desoldering stations

Multifunctional soldering/

desoldering stations

i-CON1 C/2 C 17
i-CON PICO/ i-CON NANO
i-CON1
i-CON2
i-CON 2V 21
i-CON VARIO 222
i-CON VARIO 423
DIGITAL 2000 A
Hybrid rework system
HR 100 A
IRHP 100 A
Solder paste printing
DIP & PRINT-Station

"CLEAN-AIR" – solder fume extractions		
	Extractions for the workbench	
	Ersa EASY ARM 1 + 229	

Accessories and process materials Accessories

IRHP 200/IRHP 100 A heating plates 32
Plastics welding device 185 PZ 32
DTM temperature measuring device 33
Vacuum pipette
Desoldering tools
Stacking rack 34
Solder wire dispenser
Multifunctional tip exchanger
Holders and sponges
SMD 8014 tip holder 25
Process materials
Solder wires, solder bars
Fluxes
Desoldering wicks
FLUX PEN, FLUX REMOVER and
TIP REACTIVATOR 37

Soldering and desoldering tips

Soldering and o	desoldering	tips	
102 sprips			7.

•		•
102 series		40/41
832, 842 series		42
612, 662 series		43
212, 462 series		44
422, 452, 472 series		45
172, 162, 132, G 072, G 132	series	46
042, 012, 032, 052, 082, 15	2, 202	, 302,
552 series		47
722, 742 series		48
ERSADUR tip structure		39

References

Professional care of soldering tips	39
Ersa inspection systems	49
Ersa rework systems	50
Ersa training/training programs	51
Ersa soldering systems	52
Sustainability	53

Quickfinder – the alpha-numerical product index

Order no.	page
00	
0003B-0008M	35
0012 tips	47
0015BDH	
0032 tips	
0042 tips	47
0052 tips	
0055JD	
0085JD	
0082 tips	
01	
0100CDJ	/21/23
0102 tips	. 40/41
0120CDK	
0130CDK	
0132 tips	
0152 tips	
0155JD	
0162 tips	
0172 tips	
0185PZ	
0182PZ004	
02	
0200MZ/MD	
0202MZ/MD	
0212 tips	
0260BD	
0270BDJ	
03	
0300MZ/MD	8
0302MZ/0302MD	
0330KD	
0330KD0028	
0340KD	
04	
0422 tips	45
0450MDJ	
0452 tips	
0460MDJ	
0462 tips	
0470BRJ	
0472 tips	
05	
0550MZ/MD	8
0552MZ/MD	
06	
0612 tips	//3
0640ADJ	
0662 tips	
0670CDJ	
0680CDJ	
000000000000000000000000000000000000000	
0710CD	Q
0740ED	
0720EDJ20	
0720LD5	
0760CD	
0700CD	
0832 tips	1.7
0840CDJ	
	_ J

Order no.	page	Orde
0842 tips		OICV
0890CDJ	14	OICV
09		OICV
0910BD	7	OICV
0920BD	7	OICV
0930CD	7	OICV
0960ED	9	OICV
0A		OICV
0A04 – 0A56		OICV
0A08MSET		OICV
0ANA60	14	OICV
0ANA60A		OICV
0AS196		OIRH
0C		OIRH
0CA(CLEAN-AIR)	29/30	OIRH
0CU103A		OIRH
0D		OIRH
0DIG20A27	25	OL
0DIG20A45	25	0LS1
0DIG20A64	25	0P
0DIG20A84	25	0PR1
ODIG20AXT	25	0PR1
0DTM100		0PR1
0DTM100P		0PR1
0F		0R
0F007		0RA4
0F008		ORDS
0FMIF2005-002		0S
0FMIF6000-001		OSHO
OFMIF8001-001		0SM
0FMKANC32-005		0SR1
OFMKANC32-200		0SR1
OFMPEN		OSTR
0FR202		OSTR
0FR203		0SVF
0FR400		0SVF
0G		0SVF
0G072 tips		OT
0G07400041		0T02
0G07400141		OTRO
0G132 tips		OTRO
0G13400041		OV
0G13400141		0VAC
0G156		0VP0
01		OW
OIC128		OWIC
0IC1100A		3C
0IC1100A0C		3CA
0IC1200A		31
OIC1300		3IRHI
0IC2000A		3N
0IC2000A0C		3N19
0IC2000AC		3Z
0IC2000AIT	20	3ZTO
0IC2000AXT	20	4F
0IC2200V		4FM.
0IC2200VC		4FM.
0IC2200VIT		4FM.
0IC2200VXT		4L
0IC2200VOC		4LOT
0ICV203A	23	4LOT

Order no.	page
0ICV203AP	23
0ICV403A	23
0ICV2000A	23
0ICV2000AI	23
0ICV2000AC	
0ICV2000AX	
0ICV2000AXV	
0ICV2000AXV	
0ICV4000AI	
0ICV4000AIC	
OICV4000AICX	
0ICV4000AICXV	
0IRHP100A-03	32
0IRHP200	32
0IRHR100A	26
OIRHR100A-14/-15/-16/-24.	26
0IRHR-ST050	26
OL	
0LS197	
OP	
OPR100	27
0PR100-PL550	
0PR100-PL650	
0PR100-D001/-D002/-D003.	21
OR	
0RA4500D	
0RDS80	14
0S	
0SH03	35
0SMD8014	25
0SR100	34
0SR101	34
0STR100	34
0STR200	34
0SVP100	
0SVP12K	
OT	
OTO2-OT56	12
0TR01/SB	
OTRO2/SB	
	22
0VACX/2	
0VP020	2b
OW	
OWICKNC-Desoldering wicks	37
3C	
3CA(CLEAN-AIR)	29-30
31	
3IRHR100A-01	26
3N	
3N194	35
3Z	
3ZT00164	34
4F	
4FMJF6000-PEN	37
4FMJF8001-PEN	
4FMJF8300-005	
41 MJ1 0500-005	
	26
4L0T230G64B	
4L0T230GAG3.5CU0.7	Jb

Quickfinder Product Index

Soldering irons and sets

The success story of Ersa soldering irons started in 1921 when the company's founder Ernst Sachs applied for patent for the first electric soldering iron.

Today, the soldering irons and sets, high-speed soldering irons and gas powered soldering irons have proven their merit many times over throughout the world, always providing the fitting solution for various applications.





Ersa universal soldering irons

Ersa **15+** and **25+ universal soldering irons** are the perfect tools for cost-conscious soldering. Internally heated tips provide a high level of efficiency. The varied range of thin soldering tips of 832 and 842 series can be used. The safe performance of fine soldering applications is supported by the ergonomic design of the handle.

Ersa **35+ universal soldering iron** is most suitable for applications with high heat requirements. Internally heated tips of series 852 guarantee the best heating transfer with high level of efficiency. The ergonomic designed handle provides secure guiding for all soldering applications.



((🖄 🗃

ERSA 15+

Soldering tip series 832 and 842, see page 42



ERSA 25+

Soldering tip series 832 and 842, see page 42

ERSA 35+

Soldering tip series 852


Order no.	Description	With	Rating/	Heating time	Max. tip	Weight
		soldering tip	voltage		temperature	(w/o cable)
0E015CD	ERSA 15+ soldering iron	0832CD, ERSADUR	15 W/230 V	approx. 3 min	approx. 400 °C	50 g
1E015CDA068			15 W/115 V			
0E025CD	ERSA 25+ soldering iron	0842CD, ERSADUR	25 W/230 V	approx 3 min	approx.450 °C	50 g
1E025CDA068			25 W/115 V			
0E035VD	ERSA 35+ soldering iron	0852VD, ERSADUR	35 W/230 V	approx. 3 min	approx. 450 °C	50 g
1E035VDA068			35 W/115 V			

Internally heated soldering tips for best energy efficiency



ersa Ersa 25+

Up to 20% higher level of efficiency due to internally heated soldering tips.



The soldering tip is the "heart" of the soldering iron and responsible for the heat transfer from the heating element via solder to the solder joint.

Depending on the soldering iron and application, different types of tips are available. Prerequisites for good solder joints are the correct soldering iron tip shape, perfect heat transfer, a good condition of the tip and reliable stability.

In order to shape an optimal heat transfer from the heating element to the soldering tip, internally heated soldering tips are definitely superior to



externally heated soldering tips. This difference in technology raises the level of efficiency of the whole soldering iron up to 20 %.

This is why a higher level of performance can be reached with the same input of energy. This advantage is implemented consequently at all new universal soldering irons Ersa 15+, Ersa 25+ as well as Ersa 35+.

Good success for your soldering job!

The internal heating element ensures most efficient heating transfer and therefore high efficiency on the top of the tip.

Ersa miniature soldering irons

The **MINOR S (5 W)** and **MINITYP S (6 W)** miniature soldering irons with ERSADUR tips are suitable for the finestdetailed soldering work on micro-circuits.

The MINOR can be operated with a 6 V transformer or a 6 V battery. Besides electronics, the Minor can also be used in watch repair, in the photographic industry and in dental technology.

Soldering tip 012 see page 47

The MINITYP can be operated with a 12 V battery.

Order no.	Description	With	Rating/	Heating time	Max. tip	Weight
		soldering tip	voltage		temperature	(w/o cable)
0045BDG	MINOR S soldering iron	0042BD, ERSADUR	5 W/6 V	12 s	approx. 440 °C	6 g
0015BDH	MINITYP S soldering iron	0012BD, ERSADUR	6 W/12 V	20 s	approx. 390 °C	7 g

MINOR S

Ersa micro/universal soldering irons

The Ersa **MULTITIP** series covers a wide range of applications. It stands out by its low weight and compact design (short distance between soldering tip and the handle's front part). The handle stays relatively cool while soldering.

The MULTITIP is available for **15 W** and **25 W** and suitable for both micro-soldering joints and medium-sized soldering, as on distributor strips. Long-life and industrially tested PTC heating elements and internally heated soldering tips provide high efficiency and fast heat supply.

The **TIP 260** is also heated in this especially efficient way. **16 W** power and slim design make this soldering iron an ideal aid when working on electronic assemblies in places difficult to access.



MULTITIP C15

Soldering tip series 162 see page 48

Soldering tip series 042 see page 47

MULTITIP C25

Soldering tip series 172 see page 48

TIP 260

Soldering tip series 162 see page 48

Order no.	Description	With	Rating/	Heating time	Max. tip	Weight
		soldering tip	voltage		temperature	(w/o cable)
0910BD	MULTITIP C15 soldering iron	0162BD, ERSADUR	15 W/230 V	approx. 60 s	approx. 350 °C	28 g
1910BDA068	3		15 W/115 V			
0920BD	MULTITIP C25 soldering iron	0172BD, ERSADUR	25 W/230 V	approx. 60 s	approx. 450 °C	34 g
1920BDA068	3		25 W/115 V			
0260BD	TIP 260 soldering iron	0162BD, ERSADUR	16 W/230 V	approx. 60 s	approx. 350 °C	40 g
1260BDA068	3		16 W/115 V			

Ersa universal soldering irons

Thanks to its large range of tips, the Ersa **MULTI-PRO** is the ideal soldering iron when great flexibility is required. The device has a heat-resistant connecting cable. Internally heated tips provide a high level of efficiency.

ERSA 30 S, the best selling and most tried and tested universal soldering iron, is known the world over for its sturdiness and longevity. It can be used in a variety of ways for soldering tasks in handicrafts, service and hobbies. Delivery includes a practical, easily mounted rubber stick-on support disk. The ERSA 30 S is available with **30 W** and **40 W**.



ERSA 30 S*

Soldering tip series 032 see page 47

*also available with heat-resistant cable, order no. 0330KD0028

Order no.	Description	With	Rating/	Heating time	Max. tip	Weight
		soldering tip	voltage	·····y -····	temperature	(w/o cable)
0930CD	MULTI-PRO	0832CDLF,ERSADUR	20 W/230 V	approx. 5 min	approx. 430 °C	60 g
1930CDA068	1		20 W/115 V			
0330 KD	ERSA 30 S	0032KD, ERSADUR	30 W/230 V	approx. 2 min	approx. 380 °C	80 g
1330KDA068	8		30 W/115 V			
0340 KD	ERSA 30 S	0032KD, ERSADUR	40 W/230 V	approx. 2 min	approx. 420 °C	80 g
1340KDA06	3		40 W/115 V			

CE



🖈 ersa Tip 260 🖄 🖨

((🖄 🛃

CE

30 W

CE

Wide

range of soldering tips!

40 W

Ersa standard soldering irons

The tried and proven soldering irons of the **ERSA 50 S / 80 S / 150 S** series are designed for soldering operations with a greater heat requirement, as, for example, on copper conductors with a cross-section of 2.5 mm² (ERSA 50 S, 50 W) to 6 mm² (ERSA 150 S, 150 W).

The devices are supplied with an angled soldering tip as standard. Thanks to their elaborately generated "protective coating", ERSADUR tips have a much longer service life than their simple mates.

Other areas of application of the Ersa standard soldering irons include soldering thin sheet metal and lead glazing (ERSA 150 S).

ERSA 50 S

Soldering tip series 052 see page 47



ERSA 80 S

Soldering tip series 082 see page 47



ERSA 150 S

Soldering tip series 152 see page 47

Order no.	Description	With	Rating/	Heating time	Max. tip	Weight
		soldering tip	voltage	5	temperature	(w/o cable)
0055JD	ERSA 50 S soldering iron	0052JD, ERSADUR	50 W/230 V	approx. 3 min	approx. 400 °C	160 g
1055JDA06	В		50 W/115 V			
0085JD	ERSA 80 S soldering iron	0082JD, ERSADUR	80 W/230 V	approx. 3 min	approx. 410 °C	220 g
1085JDA068	В		80 W/115 V			
0155JD	ERSA 150 S soldering iron	0152JD, ERSADUR	150 W/230 V	approx. 3 min	approx. 450 °C	245 g
1155JDA068	В		150 W/115 V			

Ersa workshop soldering irons

The **ERSA 200, 300** and **550** hammer soldering iron series are especially suitable for sheet metal processing, installation work and for soldering commutators and copper bus bars.

Hammer soldering irons have also proven their merit in automotive body adjustments and lead glazing.

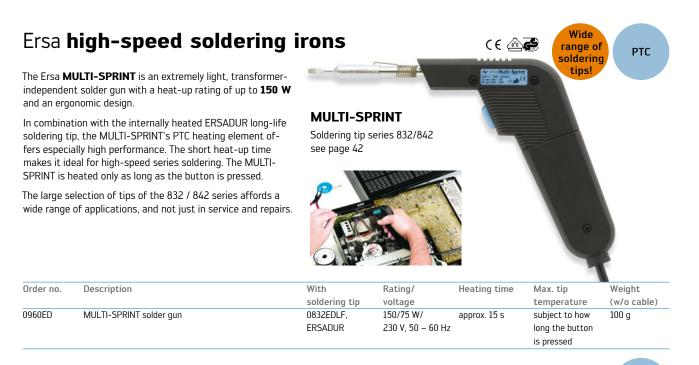




ERSA 200/300 Soldering tip series 202/302 MZ and 202/302 MD see page 47

Order no.	Description	With	Rating/	Heating time	Max. tip	Weight
		soldering tip	voltage		temperature	(w/o cable)
0200MZ	ERSA 200 hammer soldering iron	0202MZ, nickel-plated	200 W/230 V	approx. 5 min	approx. 470 °C	550 g
1200MZA06	58		200 W/115 V			
0200MD	ERSA 200 hammer soldering iron	0202MD, ERSADUR	200 W/230 V	approx. 5 min	approx. 470 °C	550 g
1200MDA06	58		200 W/115 V			
0300MZ	ERSA 300 hammer soldering iron	0302MZ, nickel-plated	300 W/230 V	approx. 5 min	approx. 470 °C	870 g
1300MZA06	i8		300 W/115 V			
0300MD	ERSA 300 hammer soldering iron	0302MD, ERSADUR	300 W/230 V	approx. 5 min	approx. 470 °C	870 g
1300MDA06	58		300 W/115 V			
0550MZ	ERSA 550 hammer soldering iron	0552MZ, nickel-plated	550 W/230 V	approx. 7 min	approx. 600 °C	1770 g
1550MZA06	58		550 W/115 V			
0550MD	ERSA 550 hammer soldering iron	0552MD, ERSADUR	550 W/230 V	approx. 7 min	approx. 600 °C	1770 g
1550MDA06	58		550 W/115 V			

((🖄 🖨



Ersa power soldering iron with temperature control ce

The Ersa **PTC 70** is a powerful and sturdy universal soldering iron with Ersa RESISTRONIC temperature control. This proven temperature control system together with the ceramic PTC heating element provides unusually fast heat-up and heat recovery.

Due to the accurate temperature control and the wide range of ERSADUR long-life tips of the 832 and 842 series, the PTC 70 is a perfect tool for both very small solder joints as well as for applications with medium heat requirements. The PTC 70 is supplied with the soldering tip 0832CDLF.



PTC 70

Soldering tip series 832/842 see page 42

Order no.	Description	With	Rating/	Heat-up rating/	Temperature	Weight
		soldering tip	voltage	heating time	range	(w/o cable)
0710CD	PTC 70 soldering iron	0832CDLF,	75 W (350 °C)/	up to 285 W/	250 °C – 450 °C	ca. 60 g
		ERSADUR	230 V AC	approx. 34 s (280 °	C)	

Ersa power soldering iron with temperature control ce

The Ersa **MULTI-TC** is a powerful, sturdy, temperature-controlled universal soldering iron with a precise temperature sensor located directly under the internally heated soldering tip. This temperature sensor registers the actual temperature in the immediate vicinity of the solder joint. The heating system with internal PTC heating element immediately reacts to the heat loss and re-heats extremely fast.

The high heating efficiency and the large selection of soldering tips and inserts serve both filigree applications in electronics and applications with standard soldering irons with power up to 150 W. Examples are classical lead glazing and Tiffany soldering.

By dispensing with a heavy transformer and thanks to its heat-resistant connecting cable, the Ersa Multi-TC is especially suitable for mobile use in service, maintenance and repairs.



Order no.	Description	With	Rating/	Heating time	Temperature	Weight
		soldering tip	voltage	(to 280°C)	range	(w/o cable)
0760CD	MULTI-TC soldering iron	0842CD,	75 W (350 °C)	approx. 34 s	250 °C – 450 °C	60 g
		ERSADUR	230 V, 50 – 60 Hz			

PTC

PTC

Ersa INDEPENDENT 75 gas soldering sets

Mobile power – wherever you want! Powerful, with comprehensive and top-quality equipment, small, handy and practically packed. The **INDEPENDENT 75 BASIC-SET** and **PROFI-SET** gas soldering sets will meet your every need! The ergonomic, antistatic gas soldering iron with piezo ignition is ideal for service and maintenance work, especially if there is no power supply available! The continuously adjustable output of **15 – 75 W (compared with electrical soldering irons)** allows maximum soldering tip temperatures of up to 580 °C. The Independent is powered by filtered butane gas. Operating time per gas filling is about 60 min.

Both sets come with a practical carrying case. Besides the standard "BASIC-SET" equipment, the "PROFI-SET" contains two additional soldering tips, a hot blade for cutting high-resistance foam, a hot-gas nozzle, a deflector for heat-shrink-able sleeves and a flame nozzle for micro-welding.





INDEPENDENT 75 PROFI-SET

consisting of INDEPENDENT 75 gas soldering iron with soldering tip 0G072KN, soldering tips 0G072CN, 0G072AN and 0G072VN, flame nozzle 0G072BE, hot gas nozzle 0G072HE, hot blade 0G072MN and deflector 0G072RE to shrink heat-shrinkable sleeves, tool holder 0A20, cleaning sponge 0006G and sponge container 0G156, packed in a practical plastic case. **Soldering tip series G 072,**

INDEPENDENT 75 BASIC-SET

((🖄 🧟

consisting of INDEPENDENT 75 gas soldering iron with soldering tips 0G072KN and 0G072CN, holder 0A20, cleaning sponge and sponge container, packed in a practical plastic case



((🖄 🥏

Order no.	Description	With tip 0G072	Rating	Heating time	Max. tip temperature	Weight
0G07400041	INDEPENDENT 75 BASIC-SET gas soldering set	KN;CN	15 – 75 W	approx. 46 s (280 °C)	approx. 580 °C	73 g
0G07400141	INDEPENDENT 75 PROFI-SET gas soldering set	KN;CN;AN;VN; BE;HE;MN;RE	15 – 75 W	approx. 46 s (280 °C)	approx. 580 °C	73 g

see page 46

Ersa INDEPENDENT 130 gas soldering sets

The "big" gas soldering device from Ersa, the **INDEPENDENT 130**, can be applied wherever demanding soldering tasks have to be performed without a power supply.

Its broad range of continuously variable **25 – 130 W (compared with electrical soldering irons)** and its comprehensive line of soldering tips allow a wide variety of uses in service, installation, maintenance and repair work.

The integrated piezo ignition and powering by filtered butane gas ensure the easiest possible handling and great reliability. The operating time per gas filling is about 120 minutes, with a maximum tip temperature of about 580 $^{\circ}$ C.

Like its smaller mate, the INDEPENDENT 75, the INDEPENDENT 130 is also available in both set versions, namely as a **BASIC-SET** or **PROFI-SET.**





INDEPENDENT 130 PROFI-SET

consisting of INDEPENDENT 130 gas soldering iron with soldering tip 0G132KN, soldering tips 0G132CN, 0G132AN and 0G132VN, flame nozzle 0G132BE, hot gas nozzle 0G132HE, hot blade 0G132MN and deflector 0G132RE to shrink heatshrinkable sleeves, cleaning sponge 0006G and sponge container 0G156, packed in a practical plastic case. **Soldering tip series G 132,** see page 46

INDEPENDENT 130 BASIC-SET

consisting of INDEPENDENT 130 gas soldering iron with soldering tips 0G132KN and 0G132CN, cleaning sponge and sponge container, packed in a practical plastic case



Order no.	Description	With tip	Rating	Heating time	Max. tip	Weight
		0G132			temperature	
0G13400041	INDEPENDENT 130 BASIC-SET gas soldering set	KN;CN	25 – 130 W	approx. 50 s	approx. 580 °C	121 g
				(280°C)		
0G13400141	INDEPENDENT 130 PROFI-SET gas soldering set	KN;CN;AN;VN;	25 – 130 W	approx. 50 s	approx. 580 °C	121 g
		BE;HE;MN;RE		(280°C)		

Solder baths

Ersa does not only provide a wide range of standard soldering irons, it is also the first choice when it comes to static solder baths and fitting temperature regulator.

Apart from a wide range of static solder baths with different solder capacities Ersa also provides a large selection of dynamic solder baths namely wave and selective soldering systems. The photo shows a solder bath with multiwave module of a VERSAFLOW selective soldering system.





Solder baths



Ersa solder baths

Ersa solder baths are electrically heated melting pots for solders. The high-capacity ceramic heating elements are exchangeable and mounted on the pot. They are thermally insulated from the external sheet metal housing.

The **T 02, T 03, T 04, T 05, T 06** and **T 07** solder baths can be switched to half-power operation. Thanks to the high temperature of approximately 600 °C the T 02 and T 07 baths are especially suitable for tin plating enameled copper wires.

All solder baths are supplied with a 1.5 m connecting cable. To enhance solder quality as well as to reduce oxide formation, and for energy-saving reasons, we recommend the RA 4500 D temperature regulator together with one of the temperature sensors mentioned below.

The **T 50 S / T 10 S** mini solder baths are primarily used for tin-plating stranded wire braids, connecting leads and cable lugs. The heat resistant special color (order no. 4HMFARBE1) can be applied to the crucible as a protection against corrosion and wetting.



T 50 S

Order no.	Description	Rating/	Temperature	Dimensions in mm	Capacity	Weight	Heating elements
		Voltage		(L x W x D)			
0T55	Solder bath T 50 S	65 W / 230 V	300 °C	28 x 20 x 13	approx. 40 g	370 g	1 pc. 0051T001
1T5500A068	3	65 W / 115 V					
OT56	Solder bath T 10 S	130 W / 230 V	340 °C	60 x 30 x 25	approx. 185 g	615 g	1 pc. 0151B0
1T5600A068	3	130 W / 115 V					
0T02	Solder bath T 02	240 W / 230 V	600 °C	25 Ø; 47 D	approx. 125 g	1,200 g	1 pc. 0241T0
0T03	Solder bath T 03 ²	360 W / 230 V	430 °C	100 x 30/15 ¹ x 55	approx. 1,000 g	2,300 g	2 pcs. 05X100
0T04	Solder bath T 04	400 W / 230 V	410 °C	52 x 52 x 84	approx. 1,900 g	3,900 g	4 pcs. 05X100A1
0T05	Solder bath T 05	500 W / 230 V	440 °C	86 x 68/20 ¹ x 90	approx. 2,850 g	3,400 g	2 pcs. 08X800
0T06	Solder bath T 06	1000 W / 230 V	560 °C	120 x 80 x 60	approx. 4,800 g	5,200 g	6 pcs. 05X100P2
0T07	Solder bathT 07	1200 W / 230 V	600 °C	90 x 90 x 100	approx. 6,400 g	5,500 g	4 pcs. 08X800A5
0T11	Solder bath T 11	1600 W / 230 V	450 °C	300 x 60 x 50	approx. 7,500 g	8,000 g	8 pcs. 05X100A3

T 04

1 tapered solder pot;

2 VDE tested, all other solder baths are produced according to VDE standards

Ersa temperature regulator RA 4500 D

The **RA 4500 D** temperature regulator can be operated with various solder baths. The solder baths can be connected to the regulator through simple plug connectors. With its five operating programs, the RA 4500 D's easy program selection allows the user to change quickly between different solder baths.

The station can also be used for simple temperature measurements (Pr5) by means of the temperature sensor (option). Its wide variety of features and great control precision (especially with Ersa solder baths) makes the RA 4500 D especially suitable for production processes with high quality requirements.



RA 4500 D

A microprocessor sets new standards with regard to the temperature regulator's functions and provides comfortable operation of the RA 4500 D. Fig.: RA 4500 D with optionally available temperature sensor 0F008

Order no.	Description	Connected	Tolerance	Temperature	Switch
		load / voltage		range	
0RA4500D	Temperature regulator	3000 W 230 V, 50 – 60 Hz	max. ±2 %	50 °C – 600 °C	2-position with
1RA4500D00	A67	3000 W 115 V, 50 - 60 Hz			P-characteristics
)F007	Temperature sensor, 8 mm ø				
0F008	Long-life temperature sensor, 3 mm ø				

Soldering stations

High-tech soldering and desoldering, diverse applications and highprecision: easily attained with Ersa top-quality products.

Precise temperature measurement near the soldering tip and a microprocessor controlled heating system guarantees safe leadfree soldering at low temperatures. The high capacity of Ersa soldering stations ensures superior reheating. Even high-mass soldering can be carried out without problems.





Soldering stations

Ersa RDS 80 soldering station

The Ersa **RDS 80** digital soldering station offers the Ersa RESISTRONIC temperature control, tried and proven for many years and now with **80 W** heating power.

The ceramic PTC heating element (positive temperature coefficient) acts as the temperature sensor in this control system and ensures extremely fast heating thanks to the high initial output.

High heating power and the large selection of soldering tips allow a very wide range of applications. The heating system with the internally heated soldering tips has a high thermal efficiency.

The redesigned ergonomic handle, the housing design and the large, digital multifunctional display do not leave much to be desired.

Besides the arbitrary temperature selection between 150 $^{\circ}$ C and 450 $^{\circ}$ C, three fixed temperatures or two fixed temperatures and one standby temperature can be programmed.

In addition to a power bar graph display the station also has a calibrating and power-off feature. The potential equalization socket (with an integrated 220 k Ω resistor) allows the soldering tip to be equalized with the workplace potential.

The RT 80 soldering iron has a sprayed-on, flexible PVC connecting cable.

For tip exchange we recommend to use the tip exchanger 3ZT00164 (see page 34).



RDS 80

with RT 80 soldering iron, Ersa RESISTRONIC control system **Soldering tip series 832 and 842** see page 42/43

RT 80: very slim soldering iron featuring a large selection of soldering tips



Potential equalization socket



Application example



Multifunctional display

PTC

Ersa ANALOG 60/60 A soldering stations

The electronically temperature-controlled **ANALOG 60** soldering station is the basic model of the Ersa soldering station series. It has the tried and proven Ersa RESISTRONIC temperature control technology, with the ceramic PTC heating element serving as the temperature sensor. The high initial power enables fast heat-up.

The large selection of soldering tips allows a broad range of applications. The internal heating provides high thermal efficiency. A front-installed socket with integrated, high-impedance allows potential equalization between the soldering tip and the workplace.

The device is primarily used for smaller and medium-sized solder joints. The low-voltage operated soldering iron BASIC TOOL 60 has a highly flexible, heat-resistant connecting cable.

The electronically temperature-controlled Ersa <code>ANALOG 60 A</code> soldering station is antistatic according to the MIL-SPEC / ESA standard and has all the positive features of the Ersa <code>ANALOG 60</code>.

The light and slim ERGO TOOL soldering iron has a highly flexible, heat-resistant and antistatic connecting cable. The ANALOG 60 A soldering station is especially suitable for producing small and medium-sized solder joints.

For tip exchange we recommend to use the tip exchanger 3ZT00164 with an additional flat nose pliers and side cutter (see page 34).



ANALOG 60

with BASIC TOOL 60 soldering iron, Ersa RESISTRONIC control system **Soldering tip series 832 and 842** see page 42



((🎰

Application example



ANALOG 60A

with ERGO TOOL soldering iron, Ersa RESISTRONIC control system **Soldering tip series 832 and 842** see page 42

🔥 ersa

Order no.	Description	Rating / Voltage	Heating time	Temperature	Weight
				range	(with cable)
ORDS80	RDS 80 soldering station complete	80 W / 230 V, 50 – 60 Hz /24 V 105 W (280 °C)		150 °C – 450 °C	
	with RT 80 soldering iron 0890CDJ,		approx. 40 s		approx. 130 g
1RDS800000A67	soldering tip 0842CD and tool holder 0A39	80 W/115 V, 50-60 Hz /24 V 105 W (280 °C) (280 °C)		
DANA60	ANALOG 60 soldering station complete with	60 W / 230 V, 50 – 60 Hz / 24 V 60 W (350 °C)		150 °C – 450 °C	
	BASIC TOOL 60 soldering iron 0670CDJ, with		approx. 60 s		60 g
1ANA600000A67	soldering tip 0832CDLF and tool holder 0A42	60 W/115 V, 50-60 Hz /24 V 60 W (350 °C	:) (280 °C)		
DANA60A	ANALOG 60 A soldering station complete	60 W / 230 V, 50 – 60 Hz / 24 V 60 W (350 °C)		150 °C – 450 °C	
	with ERGO TOOL soldering iron 0680CDJ, with		approx. 60 s		60 g
1ANA60A000A67	soldering tip 0832CDLF and tool holder 0A42	60 W/115 V, 50-60 Hz /24 V 60 W (350 °C	:) (280 °C)		

i-CON soldering/desoldering stations

Ersa i-CON – innovative technology for efficient and comfortable hand soldering

Ensuring quality in lead-free soldering is a huge challenge for hand soldering. Consequently the users have a wide range of requirements a modern hand soldering tool should meet: It should be small, light-weight and ergonomic. It may not become too hot during the soldering process. And it has to provide high power and efficiency for fast heat-up and recovery during soldering. In addition, tip exchange should be quick and easy, and the station's operation and programming should be simple and user-friendly.

The stations of the Ersa i-CON series fully comply with these requirements. Various models are available that all convince with innovative technology – from the smallest and cheapest station, the i-CON PICO, up to the new flagship, the i-CON VARIO 4. Low-cost exchangeable tips and the intelligent standby function provide for low operating costs, high economic efficiency and considerable energy savings.







Ersa i-CON: innovative lead-free hand soldering

The engineering goal behind the i-CON was to invent a new soldering iron which outperforms the competitive tip-car-tridge irons, and works with low-cost, exchangeable tips at the same time.

Mission accomplished: Ersa's 150 W i-TOOL clearly exceeds the market's expectations for a high-powered, micro soldering iron with low-cost tips. The i-TOOL "Silver Bullet" heating element represents the most significant heating element design accomplishment in Ersa's over 90-year-history.

With its rapid recovery and ultra low weight i-TOOL (approx. 30 gr.), the extensive i-TIP soldering tip range, as well as the Process Window Alarm, Energy Levels and Motion Sensor for Auto-Sleep functions, i-CON users worldwide are benefit-ing from the highest level of process control ever seen in the industry.

Tremendous savings in tip costs make this line even more attractive. The extensive range of standard and special tips offers an unparalleled level of flexibility even for the most difficult and unconventional applications.

The i-CON product range is antistatic and includes both single and double iron stations for use of various soldering and desoldering tools. Equipped with an interface, the i-CON C stations can additionally control peripheral systems such as fume extractions or heating plates.



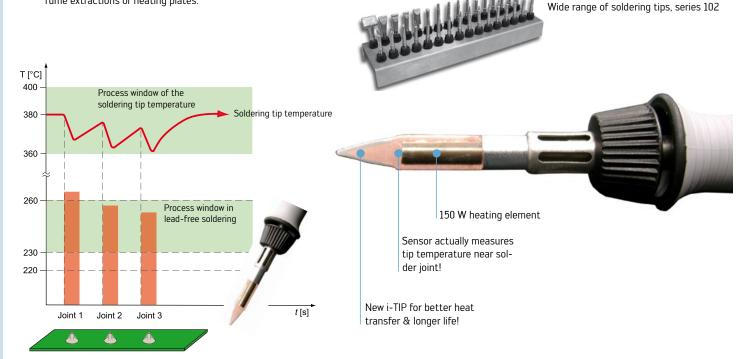
1. Low-cost i-TIP (Consumable, easy to change, long-life)

- 2. i-TIP fastener available in black or green
- 3. High-power heating element (stick-on type, long-life)

i-TOOL soldering iron: ultra light (only 30 grams), ultra short (only 155 mm), and ultra short tip-to-grip (only 45 mm).



The i-TOOL has a highly advanced PCB integrated into the handle for a level of intelligence never before seen in a soldering iron.



The i-TOOL recovers so fast that all solder joints can be made with nearly the same temperature. The sensor measures the actual tip temperature very close to the tip extremity. The Process Window Alarm enables a repeatable soldering quality for the operator.

Ersa has succeeded in designing one of the smallest, lightest and most powerful soldering irons in the world – the Ersa i-TOOL. The true value added for our customers lies not only in the fact that it will increase both the hand soldering quality and productivity, but also in a tremendous reduction of operational costs associated with manual soldering.

Ersa's new technology offers – compared to the soldering irons with expensive heating cartridge tips – a standard low-cost, long-life exchangeable tip for a similar performance!

The Ersa i-CON advanced digital power supply offers Ersa's "One Touch" easy-to-use operation with the new i-Op Control, as well as numerous value added functions.

Power level settings:

Three different power level settings are available which control the heating element overshoot depending on the heat required.

Thus, the operator can choose the right setting for the right job – either more power or more control! Power level "Low" guarantees no overshoot for maximum component safety!

Process window and alarm:

Signals the operator if the temperature leaves the pre-set process window.

Automatic standby:

Recognizes when the iron is not used and automatically reduces the temperature to a standby temperature after expiration of a pre-determined standby time.

i-TOOL calibration:

Unlike other systems, the microprocessor which stores the temperature calibration of the iron is actually located in the PCB which is installed in the handle. This now allows for each individual i-Tool to be calibrated independent of the station.

Ersa i-CON1 C and i-CON2 C - one control unit for preheating, soldering, fume extraction

The most exciting aspect of the i-CON C is its capability to control the two most important peripheral systems on the workbench - the Ersa IR heating plate and the Ersa EASY ARM fume extraction systems. All hand soldering tasks can be handled more rapidly and more safely when the assembly is preheated during the touch-up.

The proven IR heating plate technology which comes directly out of Ersa's world renowned IR rework product line offers bottom-side preheating for hand soldering, desoldering and touch-up applications. The safe yet powerful medium wavelength IR preheating system offers a tremendous benefit to today's workbench: Working temperatures of the soldering iron, heated SMD tweezers and/or desoldering iron can be greatly reduced. Lower tip temperatures decrease the risk of




Fully equipped i-CON2 V workplace with i-CON2 V station, i-TOOL, CHIP TOOL VARIO and solder fume extraction

PCB damage while at the same time greatly increasing tip lifetime!

Finally, the intelligent fume extraction units Ersa EA 1 AND EA 2 are compact and powerful systems to efficiently clean soldering process air at the workbench. Combined with up to two i-CON1 C or i-CON2 C soldering stations, connected with an interface cable, these filter systems open up a completely new dimension of intelligent solder fume filtration. The extraction unit is only working while at least one of the attached soldering

stations is in operation. When both i-CON units rest in the "standby" mode, the EA 1 or EA 2 will automatically switch off.

Filter usage times will increase, energy costs and operation noise level will be significantly reduced to a minimum.



SMD desoldering with the CHIP TOOL desoldering tweezers. Bottom-side preheating with heating plate provides for gentle processes.



Fully equipped i-CON2 C workplace with i-CON2 C station, i-TOOL, CHIP TOOL, IR heating plate and solder fume extraction

Ersa i-CON: safe and innovative lead-free hand soldering

i-CON Matrix										
i-CON station / Soldering tool + Accessories		*					-			
i-CON control station	i-tool Pico	i-TOOL NANO	i-TOOL	i-TOOL AiR S	Chip Tool	Chip Tool VARIO	X-Tool	X-TOOL VARIO	IR heating plate	EasyArm 1+2
i-CON PICO										
i-CON NANO										
i-CON1 🧔										
i-CON2										
i-CON2 V 🧔										
i-CON1 C 🧔										
i-CON2 C										
i-CON2 VC										
i-CON VARIO 2										
i-CON VARIO 4										

Ersa i-CON PICO soldering station

The **i-CON PICO** station offers the beginner all essential features of a soldering station, such as fastest heat-up and heat recovery, standby function and calibration mode. Due to the i-CON PICO's simple and user-friendly operating concept, the factory settings provide for a variable adjustment of operating temperature as well as setting of standby time and calibration value. Using the free-of-charge PC software and by an optional micro smart SD card further setting options like fixed temperatures, energy level, interlock and shutdown functions are available.

The technological master plan of the i-CON PICO assures that the optimal parameters are used for each application. Hereby the i-CON PICO stands for highest process stability and quality control at low investment costs and operation expenses. The automatic standby and shutdown function provide for energy savings and an increased tip lifetime.

The i-CON PICO comes fully equipped with the i-TOOL PICO soldering iron. This ultra-light and powerful iron uses exactly the same heating element technology as his larger brothers of the ERSA i-TOOL family. A wide range of cost-effective soldering tips is available for the i-TOOL line.



((🖄 🥌

i-CON PICO

with i-TOOL PICO soldering iron Soldering tip series 102 see page 40/41

i-CON PICO

Software download: www.ersa.com/pico



1IC130000A67

i-CON NANO

Software download: www.ersa.com/nano

reader

Ersa i-CON NANO soldering station

The fully antistatic **i-CON NANO** soldering station, satisfies all needs of today's industrial manufacturing requirements combined with lowest space requirement. It is predestined for the continuous operation in electronic production as well as for special applications in laboratories and development.

Due to the i-CON NANO's simple and user-friendly operating concept, the factory settings provide for a variable adjustment of operating temperature as well as setting of standby time and calibration value.

Using the free-of-charge PC software and by an optional micro smart SD card further setting options like fixed temperatures, energy level, interlock and shutdown functions are available.

The technological master plan of the i-CON NANO assures that the optimal parameters are used for each application. Hereby the i-CON NANO stands for highest process stability and quality control with regard to low investment costs and operation expenses.



((🖄 🖨

6

max. 80 W/115 V, 50 HZ,

i-CON NANO

with i-TOOL NANO soldering iron Soldering tip series 102 see page 40/41



Micro SD card with SD card and USB adapter

Order no.	Description	Rating/	Heating time	Temperature	Weight
		voltage		range	
0IC1200A	i-CON NANO soldering station complete	max. 80 W / 230 V, 50 Hz,		150 °C – 450 °C	
	with i-TOOL NANO soldering iron (0120CDK),	max. 80 W (350 °C)	approx. 9 s (350 °C)		approx. 30 g
	soldering tip 0102CDLF16 and holder 0A52 with dry				
1IC1200A00A67	sponge 0008M	max. 80 W / 115 V, 50 Hz,			
0IC128	Micro SD card with i-CON NANO software and card				

Ersa i-CON1 soldering station

The i-CON product range is antistatic and includes both single and double iron stations for use of various soldering and desoldering tools. Equipped with an interface, the i-CON C stations can additionally control peripheral systems such as fume extractions or heating plates.

Ersa's technology offers – compared to the soldering irons with expensive heating cartridge tips – a standard, long-life exchangeable tip at low costs!

The Ersa i-CON advanced digital power supply offers Ersa's "One Touch" easy-to-use operation with i-Op Control, as well as numerous value added functions.



i-CON1

with i-TOOL soldering iron with micro heating element **Soldering tip series 102** see page 40/41

Order no.	Description	Rating/	Heating time	Temperature	Weight
		Voltage		range	(w/o cable)
0IC1100A	i-CON1 electronic station complete with	80 W/230 V, 50 Hz		150 °C – 450 °C	
	i-TOOL soldering iron 0100CDJ with	max. 150 W	approx. 9 s (350 °C)		ca. 30 g
	soldering tip 0102CDLF16, holder 0A52				
1IC1100A00A67	and dry sponge 0008M	80 W/115 V, 50 Hz			
0IC1100A0C	i-CON1 C electronic station with D-Sub connector,	80 W/230 V, 50 Hz		150 °C – 450 °C	
	complete with i-TOOL soldering iron 0100CDJ with	max. 150 W	approx 9 s (350 °C)		ca. 30 g
	soldering tip 0102CDLF16, holder 0A52 and				
1101100400467	dry sponge 0008M	80 W/115 V, 50 Hz			

Ersa i-CON2 soldering station

Today's PCBs are becoming more complex due to smaller components and a more densely population. In order to meet these difficult hand soldering touch-up and repair challenges, Ersa continues to be a market leader in supplying special tools for special applications.

The i-CON2 offers all the value-added features of the revolutionary i-CON in a double iron digital station with multiple soldering and/or desoldering tools for maximum flexibility.

Developing the i-TOOL Ersa has created one of the smallest, lightest and most powerful soldering irons in the world. The true value added for our customers lies not only in the fact that it will increase both the hand soldering quality and productivity, but also in a tremendous reduction in operational costs associated with manual soldering.

The i-CON2 (order no. 0IC2000AIT) is supplied with 2 i-TOOL soldering irons.



((🖄 🖬

A

SAFE 💉 ersa

PTC

i-CON2

with two i-TOOL soldering irons with micro heating element; order no. 0IC2000AIT Soldering tip series 102 see page 40/41

Ersa i-CON2 SMT soldering/ desoldering station

The CHIP TOOL is based on a "Best Seller" in rework tools, but has been re-designed for improved ergonomics and precision repair. This newly designed heated pair of tweezers offers a wide range of SMT desoldering tips for safe and fast removal of the smallest chips (0201, 0402, etc.) up to medium size PLCCs. Even large PLCCs up to 84 pins can be removed safely when using the CHIP TOOL in combination with the IRHP 100 A/IRHP 200 heating plate (see page 32).

The i-CON2 soldering station with order no. OIC2000AC is equipped with one i-TOOL soldering iron and one pair of CHIP TOOL desoldering tweezers. Thus this station is perfectly suited for SMD soldering and desoldering applications.



((🎰

SAFE 🖍 ersa

PTC

РТС

i-CON2

with i-TOOL soldering iron with micro heating element and CHIP TOOL; order no. 0IC2000AC **Soldering tip series 102** see page 40/41

Desoldering tip series 422/452 see page 45

Ersa i-CON2 desoldering station

The X-TOOL is an extremely high powered desoldering iron which has been specifically designed for the toughest through-hole desoldering applications on the heaviest of PCBs. Safe lead-free desoldering is much more challenging due to the higher process temperatures and will require a desoldering tool which can function effectively at the lowest possible temperature.

The Ersa X-TOOL with 120 W allows operators to conduct through-hole repair at the lowest and safest temperatures possible. The unique "Heat Reservoir" concept guarantees the shortest dwell times and the tip temperature control guarantees fastest recovery. The X-TOOL must be used in combination with the CU vacuum unit.

The i-CON2 soldering station with order no. $\ensuremath{\text{OIC2000AXT}}$ is equipped with an i-TOOL soldering iron and X-TOOL desoldering iron.



((🖄 🛃

(A) SAFE

🖍 ersa

with i-TOOL soldering iron with micro heating element and X-TOOL; order no. OIC2000AXT Soldering tip series 102 see page 40/41,

Desoldering tip series 722 see page 48

Order no.	Description	Rating/	Heating time	Temperature	Weight
		voltage		range	(w/o cable)
0IC2000A	i-CON2 electronic station, complete	150 W/230 V, 50 Hz		150 °C – 450 °C	
	with i-TOOL soldering iron 0100CDJ	150 W	approx. 9 s (350 °C)		approx. 30 g
1IC2000A00A67	with soldering tip 0102CDLF16 and holder 0A52, complete	150 W/115 V, 50 Hz			
0IC2000AC	i-CON2 electronic station, complete	150 W/230 V, 50 Hz		150 °C – 450 °C	
	withi-TOOL soldering iron 0100CDJ with tip 0102CDLF16,	150 W	approx. 9 s (350 °C)		approx. 30 g
	CHIP TOOL desoldering tweezers 0450MDJ	2 x 20 W (350 °C)	subject to tips		approx. 75 g
1IC2000AC0A67	with tips 0452MDLF020, holders 0A52 and 0A43, complete	150 W/115 V, 50 Hz			
0IC2000AIT	i-CON2 electronic station, complete	150 W/230 V, 50 Hz		150 °C – 450 °C	
	with 2 i-TOOL soldering irons 0100CDJ	150 W	approx. 9 s (350 °C)		approx. 30 g
	with soldering tip 0102CDLF16,				
1IC2000AITA67	and 2 holders 0A52, complete	150 W/115 V, 50 Hz			
OIC2000AXT	i-CON2 electronic station, complete	150 W/230 V, 50 Hz		150 °C – 450 °C	
	with vacuum unit 0CU103A	45 W			
	i-TOOL soldering iron 0100CDJ with tip 0102CDLF16,	150 W	approx. 9 s (350 °C)		approx. 30 g
	X-TOOL desoldering iron 0720EDJ with tip 0722ED1226,	2 x 60 W (350 °C)	subject to application		approx. 240 g
1IC2000AXTA67	holders 0A52 and 0A44, complete	150 W/115 V, 50 Hz			
0IC2000A0C	-CON2 electronic station, complete with interface, i-TOOL	80 W/230 V, 50 Hz		150 °C – 450 °C	
	soldering iron 0100CDJ with tip 0102CDLF16,	max. 150 W	approx. 9 s (350 °C)		approx. 30 g
1IC2000A0CA67	holder 0A52 complete	80 W/115 V, 50 Hz			

Ersa **Double channel soldering and desoldering station i-CON 2V** – a plus in flexibility for professionals

The double channel soldering and desoldering station i-CON 2V is a consistent further development of the well-known i-CON 2 based on the future oriented Ersa VARIO-platform.

In addition to the present soldering and desoldering tools, the station can also drive the SMD-desoldering tweezers CHIP TOOL VARIO (2 x 40 W) and the PTH desoldering iron X-TOOL VARIO (150W). The station utilizes an intelligent power management to shift dynamically its 120 W power between the attached tools. The i-CON 2V, like all other i-CON stations, convinces by its intuitive One-Touch operation and the large multi-functional display. The station accomplishes the EPA requirements and is available in a version with interface to connect a fume extraction unit, a heating plate and a PC. If required the i-CON 2V can be updated like the i-CON VARIO stations with a microSD memory card and thus is prepared for future necessities.





X-TOOL VARIO powerful desoldering iron for safe desoldering of heat-sensitive through-hole components Desoldering tip series 742 see page 48



CHIP TOOL VARIO CHIP TOOL VARIO desoldering tweezers Desoldering tip pairs of the series 462 see page 44

Order no.	Description	Rating/	Heating time	Temperature	Weight
		voltage		range	(w/o cable)
0IC2200V	Double channel soldering and desoldering station i-CON 2V,	150 W/230 V, 50 Hz		150 °C – 450 °C	
	complete, with i-TOOL soldering iron 0100CDJ	150 W	approx. 9 s (350 °C)		approx. 30 g
	with soldering tip 0102CDLF16				
1IC2200V00A67	and holder 0A52, complete	150 W/115 V, 50 Hz			
0IC2200VC	Double channel soldering and desoldering station i-CON 2V,	150 W/230 V, 50 Hz		150 °C – 450 °C	
	complete, with i-TOOL soldering iron 0100CDJ	150 W	approx. 9 s (350 °C)		approx. 30 g
	with soldering tip 0102CDLF16	2 x 20 W (350 °C)	subject to tips		approx. 75 g
	CHIP TOOL VARIO desoldering tweezers (0460MDJ) with tips				
1IC2200VC0A67	0462MDLF007, holders 0A52 and 0A54, complete	150 W/115 V, 50 Hz			
0IC2200VIT	Double channel soldering and desoldering station i-CON 2V,	150 W/230 V, 50 Hz		150 °C – 450 °C	
	with 2 i-TOOL soldering irons 0100CDJ	150 W	approx. 9 s (350 °C)		approx. 30 g
	with soldering tip 0102CDLF16,				
	and 2 holders 0A52, complete				
1IC2200VITA67		150 W/115 V, 50 Hz			
OIC2200VXT	Double channel soldering and desoldering station i-CON 2V,	150 W/230 V, 50 Hz		150 °C – 450 °C	
	complete, with vacuum unit 0CU103A	45 W			
	i-TOOL soldering iron 0100CDJ with tip 0102CDLF16,	150 W	approx. 9 s (350 °C)		approx. 30 g
	X-TOOL VARIO desoldering iron 0740EDJ with tip 0742ED1225,	150 W	subject to application		approx. 240 g
	and holders 0A52 and 0A56, complete				
1IC2200VXTA67		150 W/115 V, 50 Hz			
01C2200V0C	Double channel soldering and desoldering station i-CON 2V,	150 W/230 V, 50 Hz		150 °C – 450 °C	
	complete, with interface				
	i-TOOL soldering iron 0100CDJ with tip 0102CDLF16,	150 W	approx. 9 s (350 °C)		approx. 30 g
	and holder 0A52, complete				
1IC2200V0CA67		150 W/115 V, 50 Hz			

Ersa i-CON VARIO 2 multi-channel station

The **i-CON VARIO 2** multi-channel soldering and desoldering station can operate two soldering tools at the same time: In addition to the i-TOOL AIR S hot air iron (200 W) the user can plug in the i-TOOL soldering iron (150 W) for classical soldering applications or the new CHIP TOOL VARIO desoldering tweezers (80 W). Alternatively the i-CON VARIO 2 can operate further Ersa soldering tools.

Just like any other i-CON model the compact and ESD safe station offers the well-known simple and clear "i-CON operability". And just like the larger i-CON VARIO 4, the i-CON VARIO 2 comes standard with interfaces for the Ersa solder fume extraction units and heating plates. The simple and safe configuration with a micro SD memory card is a further standard feature of the i-CON VARIO 2.

i-CON VARIO 2

Antistatic multi-channel soldering and desoldering station with i-TOOL AIR S hot air tool and CHIP TOOL VARIO desoldering tweezers, order no. 0ICV2000AC.



Choose your configuration from 4 professional i-CON VARIO tools

i-TOOL AIR S

Ergonomic, handy, strong in performance – that is an apposite description of the i-TOOL AIR S. The slim and light handle holds a heating cartridge with 200 W power permitting the user to process a wide range of SMDs in a non-exhausting way.

The hot air volume can be adjusted very easily directly on the handle, and the set air volume (2 - 20 l/min) is clearly visible on the display of either the i-CON VARIO 2 or the i-CON VARIO 4.

The air volume can be measured out exactly, even for soldering most delicate chip resistors. Various nozzle sizes are available for an optimal component heat-up.

CHIP TOOL VARIO

The CHIP TOOL VARIO stands out by its high power (2 x 40 W) and its very compact design.

Thus it is perfectly suited for working on very small and delicate SMD components. The heating element pairs are plugin components. They can be aligned exactly in the handle, and exchanging them is quick and easy. Furthermore, the operating mode of this precision tool can be set from self-closing mode to self-opening mode with an integrated switch. Just like the i-TOOL soldering iron, the CHIP TOOL VARIO is equipped with the proven and reliable motion sensor to activate it out of standby.

X-TOOL VARIO

The new X-TOOL VARIO convinces with highly efficient 150 W heating technology. Desoldering tasks getting conventional tools to their limits are solved brilliantly by the X-TOOL VARIO. The design of heating element and desoldering tip ensure an efficient thermal transfer and a fast evacuation of the ext-racted solder. For users the ergonomic handle means relaxed working with a healthy hand position. The slim shape of heating head and desoldering tip allow desoldering even on tightly packed PCBs.



i-TOOL AIR S

i-TOOL AIR S hot air iron Hot air nozzle series 472 see page 45



CHIP TOOL VARIO

CHIP TOOL VARIO desoldering tweezers Desoldering tip pairs of the series 462 see page 44



i-TOOL

i-TOOL soldering iron with micro heating element **Soldering tip series 102** see page 40/41



X-TOOL VARIO X-TOOL – powerful desoldering iron for safe desoldering of heat-sensitive through-hole components Desoldering tip series 742 see page 48

Ersa i-CON VARIO 4 multi-channel station







i-CON VARIO 4

Antistatic multi-channel soldering and desoldering station with X-TOOL desoldering iron, i-TOOL AIR S hot air iron, CHIP TOOL VARIO desoldering tweezers and i-TOOL soldering iron



The **i-CON VARIO 4** multichannel soldering and desoldering station meets highest demands in the field of professional soldering and desoldering. It is the i-CON family's flagship and offers the user 4 tools for demanding soldering tasks: the new, ergonomic i-TOOL AIR S hot air iron with 200 W for flexible soldering and desoldering with non-contact energy transfer; the i-TOOL with 150 W for efficient soldering; the new CHIP TOOL VARIO desoldering tweezers with 80 W for precise desoldering of most delicate SMDs and the well-proven X-TOOL with 120 W for desoldering through-hole components. Alternatively the i-CON VARIO 4 can operate further Ersa soldering tools.

All functions, including air and vacuum units, are integrated in the central supply unit featuring Ersa's well-known i-Op operation and clearly arranged displays. Furthermore the station has interfaces to connect Ersa solder fume extraction units or infrared heating plates as well as a USB port. The configuration of the station is quick and easy via micro SD card leaving it optimally prepared for all applications in professional electronics production. The i-CON VARIO 4 is perfectly suited for the use in ESD protected zones.

Order no.	Description	Rating/voltage	Vacuum	Air flow	Temperature range	Weight (w/o cable)
0ICV403A	i-CON VARIO 4	max. 500 W/230 V, 50 Hz	max. 700 mbar	2 – 201/min	150 – 450 °C	(w/u cable)
1ICV403A00A67	electronic station	max. 500W/115V, 50Hz			(50 – 550 °C – i-TOOL AIR S)	
0ICV203A	i-CON VARIO 2	max. 200 W/230 V, 50 Hz		2 – 20 l/min	150 – 450 °C	
1ICV203A00A67	electronic station	max. 200 W/115 V, 50 Hz			(50 – 550 °C – i-TOOL AIR S)	
0ICV203AP	i-CON VARIO 2	max. 200 W/230 V, 50 Hz	max. 700 mbar	2 – 20 l/min	150 – 450 °C	
1ICV203AP1A67	electronic station	max. 200 W/115 V, 50 Hz			(50 – 550 °C – i-TOOL AIR S)	
0470BRJ	i-TOOL AIR S	200 W				ca. 90 g
	hot air iron					
0100CDJ	i-TOOL	150 W				ca. 30 g
	soldering iron					
0460MDJ	CHIP TOOL VARIO	2 x 40 W				ca. 75 g
	desoldering tweezers					
0720EDJ	X-TOOL	2 x 60 W				ca. 240 g
	desoldering iron					
0740EDJ	X-TOOL VARIO	150 W				ca. 210 g
	desoldering iron					

Contents/order no.	0ICV2000A	OICV2000AI	OICV2000AC	OICV2000AX	OICV2000AXV	0ICV4000A	0ICV4000AI	OICV4000AIC	OICV4000AICX	0IC4000AICXV
i-TOOL AIR S										
i-TOOL										
CHIP TOOL VARIO										
X-TOOL										
X-TOOL VARIO										

Ersa DIGITAL 2000 A soldering station

(🤅 🚵 🧟

PTC

The Ersa **DIGITAL 2000 A** is a top-class microprocessorcontrolled soldering station distinguished by its flexibility and multifunctionality. It is antistatic according to the MIL-SPEC/ESA standard and designed for industrial use where high quality is demanded and for repairs and laboratory applications.

The station can alternatively be operated with various soldering and desoldering tools. Besides the POWER TOOL and TECH TOOL universal soldering irons, the MICRO TOOL microsoldering iron, the CHIP TOOL desoldering tweezers and the X-TOOL desoldering iron can be connected.

The tools are automatically detected when inserted, and the control characteristics are adapted accordingly. The soldering and desoldering tips are then always connected with high impedance to the front-installed potential equalization socket.

The station is easy to operate and user-friendly. The desired temperatures, the unit of temperature (°C/°F), the standby time of 0 to 60 minutes, a tip offset and calibration feature and a three-character password-controlled lock can all be set with just three buttons and a simple menu guide. The energy feature allows you to influence the heat-up and reheating characteristics.

In addition, the soldering station has 4 programs. Each program can be separately and differently configured with the aforementioned functions.

A fixed program is assigned to each soldering and desoldering tool. The station automatically changes the program in case of a tool change.

If only one tool is used, then all programs can be used with this tool. A 5th program slot contains a temperature measuring function. For this purpose the temperature sensor DIG207 is required.

The calibration feature allows the actual soldering tip temperature to be precisely adjusted to the temperature shown in the LED display. For this purpose a suitable soldering tip temperature measuring device, such as the Ersa DTM series (see page 33), is required.

The Ersa DIGITAL 2000 A soldering station regulates the temperature through a digital PID algorithm, optimized for very precise and fast temperature control.

All connectable soldering and desoldering devices have enormous power reserves thanks to the PTC heating elements located inside the tips.

At a peak temperature of 280 $^\circ\mathrm{C}$ the following power is available, for example:

- POWER TOOL 105 W
- TECH TOOL 70 W
- MICRO TOOL 30 W
- CHIP TOOL 2 x 30 W
- X-TOOL 120 W.

These power reserves also ensure safe and top-quality soldering and desoldering results.

All soldering and desoldering tools are operated at the low voltage of 24 V and have a highly flexible, heat-resistant and antistatic connecting cable.

For tip changes we recommend the tip exchanger 3ZT00164 with flat nose pliers and side cutter (see page 34).



SAFE

ersa

DIG20A84

with POWER TOOL soldering iron and Ersa SENSOTRONIC control system **Soldering tip series 832 and 842** see page 42, fig. with 0A08MSET



POWER TOOL

with Ersa SENSOTRONIC control systetm Soldering tip series 832 and 842 see page 42



TECH TOOL

with Ersa SENSOTRONIC control system **Soldering tip series 612** see page 43



MICRO TOOL

with Ersa RESISTRONIC control system **Soldering tip series 212** see page 44



CHIP TOOL

with Ersa RESISTRONIC control system **Desoldering tip series 422/452** see page 45



X-Tool with Ersa SENSOTRONIC control system Desoldering tip series 722 see page 48

Ersa DIGITAL 2000 A desoldering station with vacuum unit 🛛 🤃 🗠 🥃

This desoldering station is suitable for removing residual solder and for desoldering wired components, even from multilayer PCBs. The station consists of the Ersa **DIGITAL 2000 A** described on page 24, a vacuum unit with the **X-TOOL** desoldering iron and the 0A44 tool holder. The desoldering tip is heated by two PTC heating elements.

A thermocouple temperature sensor near the desoldering tip immediately reacts to any heat loss. Practically delay-free reheating is therefore ensured.

The vacuum to suck up the liquefied solder is immediately available when the push-button is pressed.

The recesses of the tool holder 0A44 allow exchanging inserted soldering tips, even when hot, without an additional tool.





X-TOOL with Vacuum Unit

with electronic station 0DIG203A and Ersa SENSOTRONIC control system **Desoldering tip series 722** see page 48

Figure with optional stacking rack

1DIG20AXT0A67	and holder 0A44, complete	80 W/115 V, 50 - 60 Hz/24	V		
	X-TOOL desoldering iron 0720EDJ with tip 0722ED1226	2 x 60 W (350 °C)	subject to application		approx. 240 g*
	vacuum unit OCU103A (vacuum 800 mbar max.)	45 W			
ODIG20AXT	DIGITAL 2000 A electronic station, complete with	80 W/230 V, 50 – 60 Hz/24 V		50°C – 450°C	1.25 kg
1DIG20A450A67	tips 0452MDLF020 and holder 0A43, complete	80 W/115 V, 50 - 60 Hz/24	V		
	CHIP TOOL desoldering tweezers 0450MDJ with	2 x 20 W (350 °C)	subject to tips		approx. 75 g
0DIG20A45	DIGITAL 2000 A electronic station, complete with	80 W/230 V, 50 – 60 Hz/24 V		150 °C – 450 °C	
1DIG20A270A67	soldering tip 0212BDLF and holder 0A42, complete	80 W/115 V, 50 - 60 Hz/24	v		
	MICRO TOOL soldering iron 0270BDJ with	20 W (350 °C)	approx. 50 s (280 °C)		approx. 25 g
DDIG20A27	DIGITAL 2000 A electronic station, complete with	80 W/230 V, 50 – 60 Hz/24 V		150 °C – 450 °C	
1DIG20A640A67	soldering tip 0612ADLF and holder 0A42, complete	80 W/115 V, 50 - 60 Hz/24	v		
	TECH TOOL soldering iron 0640ADJ with	60 W (350 °C)	approx. 12 s (280 °C)		approx. 50 g
DDIG20A64	DIGITAL 2000 A electronic station, complete with	80 W/230 V, 50 – 60 Hz/24 V		50 °C – 450 °C	
1DIG20A840A67	soldering tip 0842CDLF and holder 0A42, complete	80 W/115 V, 50 - 60 Hz/24	v		
	POWER TOOL soldering iron 0840CDJ with	80 W (350 °C)	approx. 40 s (280 °C)		approx. 50 g
ODIG20A84	DIGITAL 2000 A electronic station, complete with	80 W/230 V, 50 – 60 Hz/24 V		50°C – 450°C	1.25 kg
		Voltage		range	(w/o cable)
Order no.	Description	Rating/	Heating time	Temperature	Weight

* incl. tip and cable

Ersa SMD 8014 tip holder

The **SMD 8014** tip holder is equipped with the latest soldering tips or desoldering tip pairs, in particular for SMD technology. Tips can be stored neatly arranged in a space-saving way for quick access.

The range of soldering tips and desoldering tip pairs with the component-specific dimensions can be found on pages 40, 41 and 46.

All soldering tips and desoldering tip pairs are manufactured according to the ERSADUR process. They have excellent thermal conductance and a long service life.



Ersa SMD 8014

Soldering tip series 102 see page 40/41, desoldering tip series 422 and 452 see page 45

Order no.	Description	Equipped with	Equipped with
		ERSADUR soldering tips	ERSADUR desoldering tips
0SMD8014	SMD 8014 tip holder, complete	0102PDLF04,PDLF10,CDLF12,CDLF16,	0422SD, 0452EDLF060,FDLF100,
		WDLF16,WDLF23,BDLF20 and	FDLF150,MDLF020,QDLF100,
		tip fastener 3IT1045-00 (green version)	QDLF175
		for i-TOOL, complete	

Ersa HR 100 A hybrid rework system



HR 100 A

0IRHR-ST050

with HYBRID TOOL rework iron with patented heating technology and VAC-PEN vacuum pipette



Hybrid rework tripod, complete


The **HR 100 A** uses Ersa's revolutionary and patented Hybrid Rework Technology for safe removal and replacement of small SMDs in a lead-free environment. Safe, medium-wave IR radiation combined with a gentle hot air stream guarantees optimal energy transfer to the component.

The HYBRID TOOL delivers smooth and homogeneous heat to lead-free components sizing from 0201s to 20 x 20 mm SMDs and even larger. Exchangeable Hybrid Adaptors focus 200 W of safe hybrid heating power onto the component while protecting neighboring areas from blowing away adjacent chips.

The user-friendly operation allows for even non-experienced operators to handle the HR 100 A safely and quickly. Advanced operators using the HR/IRHP 100 A complete system can not only set air volume and heating power levels, but they can also run and record profiles! The ergonomically designed HYBRID TOOL handle contains a positioning laser which helps the operator to focus the heat precisely throughout the entire process.



Rapid, simple and safe hand-held component removal



Temperature-controlled SMD soldering

Order no.	Description	Rating / Voltage	Heated area	Weight
				(w/o. cable
0IRHR100A	HR 100 A hybrid rework system, complete	200 W/230 V, 50 – 60 Hz		
	with HYBRID TOOL rework iron 3IRHR100A-01,			300 g
	VAC-PEN vacuum pipette 0VP020, hybrid adaptors 0IRHR100A-14,		6 x 6 mm up to	
	-15, -16 and adaptor changer 0IRHR100A-24		20 x 20 mm	
1IRHR100A0A	\67	200 W/115 V, 50 – 60 Hz		
	Recommended acessories:			



HR 100 A and IRHP 100 A

with HYBRID TOOL rework iron with patented heating technology, hybrid adapters, IRHP 100 A IR heating plate, Z-axis tool stand, X-Y PCB holder and VAC-PEN vacuum pipette

Detailed information on these systems as well as further Ersa rework systems is available in our brochure "Ersa Inspection & Rework".

Technical highlights:

- HYBRID TOOL with 200 W heating element; positioning laser in the HYBRID TOOL handle
- Three exchangeable hybrid adaptors (6 x 6 mm, 10 x 10 mm and 20 x 20 mm)
- Low noise rework blower (below 40 dB)
- Integrated vacuum pump & VAC-PEN, tool holder and K-type TC input socket, USB interface, LED display, "Turn & Push" control
- 1 channel temperature recording: AccuTC and Flexpoint TC holder (optional)
- HYBRID TOOL holder with axis height adjust & lock
- X-Y PCB board holder (290 mm x 250 mm)
- 800 W IR heating plate with glass cover: 125 mm x 125 mm high-performance IR heating element
- Closed loop profiles with Ersa IR-SOFT rework documentation software, user level access

Ersa **DIP & PRINT STATION** for solder paste printing

The user of an Ersa rework system can prepare components (application of solder paste or flux) in an easy, reliable and reproducible manner with the Ersa **DIP & PRINT STATION.**

Optionally available dip stencils permit – using defined parameters – to immerse the components into flux or solder paste, building up a defined depot on the contacts to be soldered. This method is suitable for BGAs and for most finepitch components. Using a component specific print stencil, solder paste depots can be easily and precisely be added on QFN/MLF pins, for example, and on pins of other SMD components.

In the printing process, the solder paste is applied from below onto the component fixed in the print stencil. The component is then lifted off the stencil with the placement unit and positioned on the board.

A fitting frame fixation is available for every Ersa rework system to install the DIP & PRINT STATION's stencil frame on the placement unit.




Component is lifted off the print stencil



DIP & PRINT STATION with accessories

Features DIP & PRINT STATION

- Easy solder paste printing on the component
- Component dip-in for solder paste or flux
- Fits for every Ersa rework system
- Easy stencil exchange
- Easy cleaning

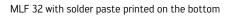


Flux application in a dip stencil

Order no.	Description
0PR100	DIP & PRINT STATION
0PR100-PL550	Frame fixation for PL 550
0PR100-PL650	Frame fixation for PL 650
0PR100-D001	Dip stencil, 40 x 40 mm / 300 μm
0PR100-D002	Dip stencil, 20 x 20 mm / 150 μm
0PR100-D003	Dip stencil, 20 x 20 mm / 100 μm

Connecting pads of SMD components may have tolerances and significant deviations. Therefore print stencils can be offered and produced after exact technical review.









Dip stencil, 20 x 20 mm, 150 µm

Top side of a MLF 32 print stencil

CLEAN-AIR solder fume extractions

Noxious gases develop in every soldering process due to the use of fluxes. This aspect, together with the fact that flux condensate on the PCB can cause problems, results in an increased requirement to use solder fume extraction systems, also with regard to quality.

Ersa EASY ARM solder fume extractions ensure clean boards and a healthy environment in an efficient and economic way when hand soldering. They clear off an entire working area via large nozzles which are available in different designs.

The Ersa CLEAN-AIR systems with their robust, long-life metal housings are very compact and flexible in their application. Their noise level is pleasantly low. Due to the intelligent interface for the i-CON C soldering stations, the extraction units automatically switch into standby mode as soon as the station connected does which considerably saves energy costs and resources.











Ersa solder fume extraction units are based on over 15 years of experience in process air cleaning by Ersa.

They stand out by a high suction power and an efficient filter performance combined with super silent operation. Exhaust volume per arm is 110 m³/h. Both the EASY ARM 1 and EASY ARM 2 are equipped with filters that clean the process air in three stages: The pre-filter absorbs dust and big particles. The combined filter separates micro particles which occur during soldering and absorbs dangerous gas molecules in the incorporated activated carbon filter.

The operator can choose between a system with one exhaust arm – the EASY ARM 1 – and a unit with two exhaust arms – the EASY ARM 2. Both units can be mounted individually by means of their table clamp. Exhaust power is set independently for each extraction arm at the touch of a button. The EASY ARM 1 and EASY ARM 2 use an identical pre-filter and combined filter. Optical and acoustical signals inform the

operator when filters have to be exchanged. A wide range of exhaust arms and nozzles for all applications are available so that the user will find the proper solution for his requirements.

For energy saving purposes and to extend filter lifetime, both units can be connected with Ersa

i-CON soldering stations or a standby switch. In this way, the extraction unit is only working whilst the attached soldering station is in operation, stopping as soon as the soldering station goes into standby mode.




Ersa EASY ARM 1 with exhaust arm Omniflex and round exhaust nozzle



Clearly structured control panel



High-end filter materials, same filters for EASY ARM 1 and EASY ARM 2



Efficient solder fume extration directly at the solder joint

Ersa solder fume extractions EA 1 und EA 2 ce





Order no.	Description	Dimensions	Rating/voltage	Volume flow/	Noise level	Filter
		(L x W x H)		vacuum		
0CA10-001	Filter unit Ersa EASY ARM 1, complete,	255 x 255 x 470 mm	50 W /	130 m³/h max. /	max. 50 dB (A)	HEPA
	with i-CON C interface		100 – 240 V	1.800 Pa		activated
			50 – 60 Hz			carbon
0CA10-002	Filter unit Ersa EASY ARM 2, complete,	490 x 255 x 470 mm	100 W /	2x 130 m³/h max. /	max. 50 dB (A)	HEPA
	with i-CON C interface		100 – 240 V	2x 1.800 Pa		activated
			50 – 60 Hz			carbon

Zubehör EA 1 und EA 2

0CA10-4002

extraction arm, 1,000 mm Highflex, for direct mounting on the filter unit

0CA10-4003

extraction arm, 900 mm Omniflex, for direct mounting on the filter unit

0CA10-4001

hinged extraction arm, 500 mm Highflex and table clamp, incl. connecting hose

0CA10-4004

hinged extraction arm, 600 mm Omniflex and table clamp, incl. connecting hose



connecting hose, length 2,000 mm 🖉

0CA10-9006

0CA10-2002

nozzle coupling Omniflex (only with extraction arms Omniflex and extraction nozzles 5001/5004)

0CA10-5001* extraction nozzle, ø 60 mm, metallic, antistatic

OCA10-5002 extraction nozzle, round, ø 118 mm, antistatic

0CA10-5003

extraction nozzle, rectan-gular, 155 mm x 90 mm, antistatic

0CA10-5004* extraction nozzle Plus, 230 mm x 85 mm, transparent

0CA10-5005* extraction nozzle, plastic ø 60 mm, antistatic

3CA10-9001 table clamp for EASY ARM 1



3CA10-9002 table clamp for EASY ARM 2



3CA10-1001 combined filter, particle filter H13, gas filter activated carbon



OCA10-1002/04 prefilter, particle filter F7 (4 pcs./packing unit)

3CA10-2003 interface cable to connect i-CON1 C/2 C, i-CON VARIO 2/4 with fume extraction

3CA10-3004 standby switch









Accessories and process materials

All about soldering – supplied from one source: Ersa special devices and tools, temperature measurement devices, auxiliaries and consumables for the production and repair of high-quality boards.







Ersa IRHP 200 infrared heating plate

The Ersa IRHP 200 is a compact and ergonomically designed heating plate to preheat all SMD components as well as assemblies and substrates during the hand soldering process. It can also be used to reflow solder one-sided SMD boards and for reballing BGAs.

The IR emitters' even heat distribution ensures non-contact, gentle heating of the assembly. Thus the IRHP 200 is perfectly suited for lead-free applications.

The control station can be placed independently from the heating plate on the workbench in an ergonomically favorable way.





Application example with optionally available X/Y PCB table 0IR5500-01

Ersa IRHP 200

Electronically temperature-controlled infrared rework heating plate with integrated thermocouple, incl. control station 0RA4500D

SAFE

🖍 ersa

Order no.	Description	Heated area	Dimensions	Rating/	Weight
		(L x W)	(L x W x H)	voltage	
0IRHP200	IRHP 200 infrared rework heating plate with	260 x 135 mm	300 x 250 x 90 mm	max. 800 W /	approx. 4 kg
	control station 0RA4500D			230 V~, 50 – 60 Hz	
1IRHP20000A	67 with temperature regulator 1RA4500D00A67			115 V~, 50 – 60 H	z

Ersa IRHP 100 A infrared heating plate

The IRHP 100 A infrared heating plate offers bottom-side PCB preheating for hand soldering, desoldering and touchup applications. The safe and powerful medium wavelength IR heating technology offers a tremendous benefit to today's workbench. Working temperatures of the soldering tools can be greatly reduced. Lower tip temperatures decrease the risk of PCB damage while at the same time greatly increasing tip lifetime. The heating plate is controlled by either the i-CON1 C or the i-CON2 C.





((@@

R

Ersa IRHP 100 A

Infrared rework heating plate, controlled in 6 stages via the optional i-CON1 C control station


Order no.	Description	Heated area	Dimensions	Rating/	Weight
		(L x W)	(L x W x H)	voltage	
0IRHP100A-03	IRHP 100 A infrared rework heating plate	125 x 125 mm	200 x 260 x 53,5 mm	250 W (stage 6) 230 V~, 50 – 60 Hz	approx. 2.6 kg
0IRHP100A-04				115 V~, 50 – 60 H	Z

Ersa special tools

The ERSA 185 PZ plastics welding device can be used to cut, weld and seal thermoplastic foil, fabric and sealing sections. In cutting plastic cords, the ERSA 185 PZ simultaneously welds the ends, to prevent untwisting.

Ersa 185 PZ

Plastics welding device



1185PZA068	J	150 W / 115 V			
0185PZ	ERSA 185 PZ plastics welding device with welding blade 0182PZ004	150 W / 230 V	approx. 5 min	approx. 370°C	370 g
		voltage		range	(w/o cable)
Order no.	Description	Rating/	Heating time	Temperature	Weight

32

Ersa DTM 100 temperature measuring device



In certified businesses and from a quality standpoint, regular checks of the soldering tip temperature are obligatory. Viewed through their entire service life, Ersa soldering stations are extremely temperature-stable depending on the system.

Possible differences between the set and actual value due to differences in tips or to slight heating element tolerances in the RESISTRONIC control system can be easily ascertained with the **DTM 100** temperature measuring device and corrected easily and fast on nearly all Ersa soldering stations.

The measurement is conducted by cleaning the heated soldering tip with a moist sponge and wetting it with new solder. The soldering tip is then put on the sensor wires. As soon as the display has stabilized the temperature is determined.



The DTM 100 is equipped with a patented sensor unit (K-type) with sensor wires made of chromel and alumel. It provides exact temperatures of even finest soldering tips.

			0			
Order no.	Description	Measuring range	Operating	Power supply	Dimensions (mm)	Weight
			temperature		without sensor unit	
0DTM100	DTM 100 temperature measuring device, packed	-50 °C bis +1.150 °C	0 °C bis +45 °C	9 V flat battery	100 x 60 x 26 mm	approx. 134 g
	in a plastic case			6F22		
ODTM100P	DTM 100 temperature measuring device	-50 °C bis +1.150 °C	0 °C bis +45 °C	9 V flat battery	100 x 60 x 26 mm	approx. 134 g
	with calibration certificate, packed in a plastic case			6F22		

Ersa SVP 100 vacuum pipette

The **SVP 100** vacuum pipette can be used to handle nearly all components, except MELFs and MiniMELFs. This tool consists of a nickel-plated aluminum handle, sealed at the rear end by a plug. When opened, replacement tips and suction cups can be stored here.



SVP 100 Vacuum pipette

Order no.	Description	Length	Housing	Сир	Weight
			diameter	diameters	
0SVP100	SVP 100 vacuum pipette complete with bent tip	150 mm	14 mm	4 mm, 6 mm,	69 g
	0SVP12K and 3 silicone cups 0SVP13A			9 mm	

Ersa desoldering device

The **VAC X** desoldering device is distinguished by its high suction power and low-recoil desoldering. The antistatic design allows desoldering work on electrostatically endangered assemblies. Due to the long and slim desoldering tips the VAC X can also be used on densely populated PCBs.

The **SOLDAPULLT AS 196** model is distinguished by extremely good recoil damping and has proven its merit many times over in industry. The dual seal ring system guarantees constant suction power on a high level.



VAC X

Antistatic desoldering device with plastic housing

Soldapullt AS 196

Proven desoldering device with plastic housing and excellent recoil damping



Order no.	Description	Desoldering tips	Suction capacity
OVACX	VAC X antistatic desoldering device	OVACX2 (2 pcs.)	11,3 cm³
0AS196	Soldapullt AS 196 antistatic desoldering device	0LS197	34 cm³

Ersa Stapel-Rack STR 100 und STR 200

The Ersa **STR 100** stacking rack can be used for combining two soldering stations, e.g. the DIG 2000 A electronic station with the vacuum unit as required (see adjacent illustration) in a practical and space-saving way.

The Ersa **STR 200** stacking rack can be used for combining two i-CON soldering stations or one i-CON station with any other Ersa soldering station.

STR 100/STR 200

Stacking racks for a well-organized workplace (Delivery without soldering stations)





Order no.	Description
OSTR100	STR 100 stacking rack to arrange soldering stations (except i-CON) in a safe and space-saving way at the workbench
OSTR200	STR 200 stacking rack to arrange the Ersa i-CON soldering stations in a safe and space-saving way at the workbench

Ersa SR 100 solder wire dispenser

The Ersa **SR 100** solder wire dispenser is extremely durable and can accept solder wire reels of up to 1,000 g.

Optimal unwinding of different reels is ensured by a conical centering nut.

The flexibly mounted solder wire guide is suitable for all current solder wire diameters and allows unwinding in the desired direction without having to change the location of the SR 100.

Available as an accessory and easily retrofitted, the Ersa **SR 101** kit allows simultaneous use of a second spool.



Solder wire dispenser (delivery without solder wire)

SR 101

Retrofit kit for a second solder wire spool, optionally available (Delivery without solder wire and SR 100)



Order no.	Description	Solder wire spools	Spool receiver diameter
OSR100	SR 100 solder wire dispenser for one spool (without solder wire)	250 g, 500 g, 1000 g	14 mm
)SR101	Kit for 0SR100 for 2nd spool (without solder wire)	250 g, 500 g, 1000 g	14 mm

Ersa tip exchanger

For changing all internally heated soldering and desoldering tips as well as hot air nozzles, we recommend tip exchanger 3ZT00164 with flat nose pliers and side cutter. These special pliers allow tips to be replaced safely and protectively, even when hot.






3ZT00164

Tip exchanger with flat nose pliers and side cutter

Order no.	Description	Application
3ZT00164	Tip exchanger	For changing all internally heated Ersa soldering tips and desoldering tips of the 422/452 desoldering tip series and 802 hot air nozzles

Ersa tool holders and cleaning sponges



Dry cleaning of soldering tips (especially for lead-free)

RT 80 soldering iron (fig. see page 13)

i-TOOL, i-TOOL NANO soldering iron

CHIP TOOL VARIO desoldering tweezers

MULTITIP, MULTI-PRO, ERSA 30 S soldering irons

Soldering and desoldering tips of the 212, 422 and 452 series

INDEPENDENT 75 and INDEPENDENT 130 gas soldering irons

Tool holders 0A09, 10, 13, 16, 24, 25, 28, 29, 30, 34, 35, 36, 39, 41 – 45, 48

Sponge container 0G156 for the INDEPENDENT 75 / 130 gas soldering irons

X-TOOL desoldering iron (fig. see page 21)

CHIP TOOL (fig. see page 20)

i-TOOL PICO soldering iron

i-TOOL AIR S hot air iron

0A08MSET

X-TOOL VARIO desoldering iron

Tool holders 0A05, 0A21 and 0A26

Soldering irons with an output ranging from 200 W – 550 W

Soldering irons of the MULTITIP series; TIP 260 soldering iron

TIP TOOL, POWER TOOL, ERGO TOOL, MICRO TOOL and TECH TOOL soldering irons

832 tip series (C8 - C18, MD, QD, ZD models), solder wire feed unit and solder fume extraction

0A08MSET

0A17

0A18

0A39

0A42 0A43

0A44

0A45

0A52

NA53

0A54

0A55

0A56

3N194

0SH03

0G156

0003B

0004G

00066

0008M

Dry sponge 0008M with container

Tool holder A 42, antistatic

Tool holder A 43, antistatic

Tool holder A 44, antistatic

Tool holder A 52, antistatic

Tool holder A 54, antistatic

Tool holder A 55, antistatic

Tool holder A 56, antistatic

Rubber support disk 3 N 194

Viscose sponge, 34 x 65 mm

Blue viscose sponge, 55 x 55 mm

Sponge container G156

Sponge, ø 36 mm

Dry sponge 0008M

SMD soldering and desoldering tip holder

Universal holder A 45

Tool holder A 53

Tool holder A 17

Tool holder A 18

Tool holder A39

Soldering and desoldering devices are heating devices and depending on the application can attain high temperatures during operation. This equipment must never be operated without supervision; during longer interruptions of work they should be switched off and always be stored in suitable tool

Most of the Ersa tool holders are made of metal or heat-resistant duroplastic, and most are antistatic.

Most holders have a viscous sponge for tip cleaning, as well as options for conveniently resting and storing soldering and desoldering tips.

0004G

35

Ersa **bar solder**

Ersa **bar solder**, like solder wire, is recovered from initial melt solder. It is primarily used for filling solder baths. For easier melting, it can be supplied as required in 50 mm sections. In combination with soldering irons of greater power and with suitable flux, bar solder is also used for soldering cable lugs of larger cross-sections and in sheet metal work.



Order no.	Alloy	Melting temperature	Delivered in
4L0T230GAG3.5CU0.7	Sn95,8Ag3,5Cu0,7	217 – 218 °C	Bars of approx. 230 g
4L0T230G64B	Sn64Pb36	183 °C	Bars of approx. 230 g

Ersa solder wire

Ersa solder wire consists exclusively of high-quality raw materials. Manufactured on state-of-the-art machines, the wire meets all quality requirements. It is manufactured in different dimensions and with different alloys, to meet all practical requirements. Different types of "flux cores" allow individual adaptation to all soldering needs, especially in electronics and the electronic industry.



Solder wire

Available in different alloys and drum sizes in order to meet various fields of application. Please refer to the Ersa price list or to www.ersa.com for a detailed list including wire diameters.

Lead-free Bleifrei SAFE ersa

Solder alloy according to	Flux according to DIN EN	Melting
DIN EN 29453	% flux share	temperature (°C)
Sn96,5Ag3,0Cu0,5	29453, J-STD-004A/ EN61190-1-1: ROL0, halogen-free, 3,5%	217
-	-	
Sn96,5Ag3,0Cu0,5	29453, J-STD-004A/ EN61190-1-1: RELO, halogen-free, 1,6%	217 – 219

Low-residue, halogen-free No-Clean solder wire. Especially adapted to the requirements in electronic production. The flux stands out by high temperature resistance, and it does not spray while melting. The light, solid flux residues are neither corrosive nor electrically conductive. Consequently it is not necessary to remove them from the solder joint.

Sn60Pb40	29453, J-STD-004A/EN61190-1-1: ROM1, 2,2%	183 – 190
Sn60Pb40	29453, J-STD-004A/ EN61190-1-1: REL0, 1,4%	183 – 190
Sn63Pb37	29453, J-STD-004A/EN61190-1-1: ROL0, halogen-free, 0,9%	183

subject to changes

Ersa desoldering wicks

Ersa **desoldering wicks** are saturated with halogen-free No-Clean flux. They are suitable for protectively removing excess solder and old solder, especially from boards carrying SMD components. A fine copper fabric with high capillary power ensures optimal desoldering results. The additional use of a flux cream may be appropriate under certain circumstances.





Order no.	Description	Package size
OWICKNC1.5/10	No-Clean wicks, length 1.5 m, width 1.5 mm	10 pcs.
0WICKNC1.5/SB	No-Clean wicks, length 1.5 m, width 1.5 mm	single-piece package
OWICKNC2.2/10	No-Clean wicks, length 1.5 m, width 2.2 mm	10 pcs.
OWICKNC2.2/SB	No-Clean wicks, length 1.5 m, width 2.2 mm	single-piece package
0WICKNC2.7/10	No-Clean wicks, length 1.5 m, width 2.7 mm	10 pcs.
OWICKNC2.7/SB	No-Clean wicks, length 1.5 m, width 2.7 mm	single-piece package
0WICKNC4.9/10	No-Clean wicks, length 1.5 m, width 4.9 mm	10 pcs.
0WICKNC4.9/SB	No-Clean wicks, length 1.5 m, width 4.9 mm	single-piece package

Ersa flux and flux removers

Ersa **No-Clean flux** and **flux cream** have proven their merit especially in all repair processes in SMD technology. Like all Ersa consumables, they meet the applicable standards and quality requirements. They can easily and precisely be applied by means of the FLUX-PEN or cartridge, supplied with plunger and needle.

Excess residue is removed, if necessary, by means of the **FLUX REMOVER** with the aid of absorbent, non-pulping paper towels or specially offered ESD-safe products.





FLUX-REMOVER

San Internet

FLUX-PEN

Flux Cream

Ersa No-Clean flux creams available in different quantities

Order no.	Description	Quantities	Danger sign
0FMKANC32-005	No-Clean flux cream, EN 29454/1.1.3 C	5 ml cartridge	05) ;07)
0FMKANC32-200	No-Clean flux cream, EN 29454/1.1.3 C	200 ml can	05); 07)
4FMJF8300-005	Flux gel 8300 for rework, EN 29454-1/1.2.3 C (F-SW33),	5 ml cartridge	07)
	resinous, halogen-free, low residues		
4FMJF8300-030	Flux gel 8300 for rework, EN 29454-1/1.2.3 C (F-SW33),	30 ml cartridge	07)
	resinous, halogen-free, low residues		
OFMPEN	FLUX-PEN without flux		
4FMJF8001-PEN	FLUX-PEN with IF 8001 flux, EN 29454/2.2.3 A	7 ml	02); 08)
	(F-SW 34/DIN 8511)		
0FMIF8001-001	IF 8001 flux, EN 29454/2.2.3A	100 ml	02); 08)
4FMJF6000-PEN	FLUX-PEN with IF 6000 Flux, for lead-free rework,	7 ml	02); 07)
	EN 29454/1.1.3 A, solid 7.5 %		
0FMIF6000-001	Flux IF 6000 for lead-free rework,	100 ml	02); 07)
	EN 29454/1.1.3.A (F-SW 32), resinous, halogen-free,		
	long activation time, low residues, solid 7.5 %		
0FMIF2005-002	IF 2005 M low-solid No-Clean flux	200 ml sprayer	02); 07); 08)
	EN 29454/2.2.3 A		
0FR400	FLUX REMOVER 0FR200, with brush 0FR202	400 ml cartridge	02); 07); 09)
	and protective cap 0FR203		

Ersa TIP-REACTIVATOR

The Ersa **TIP-REACTIVATOR** allows the regeneration of oxidized soldering tips. It is environmentally safe, free of lead and halogens and functions even at low soldering tip temperatures. For this purpose the heated soldering tip is wiped on the surface of the regeneration compound.



Order no.	Description	Quantity	Danger sign
OTR01/SB	Tip-Reactivator, lead-free	15 g can	07)
OTRO2/SB	Tip-Reactivator, lead-free, minimal residues	30 g can	07)



Soldering and desoldering tips

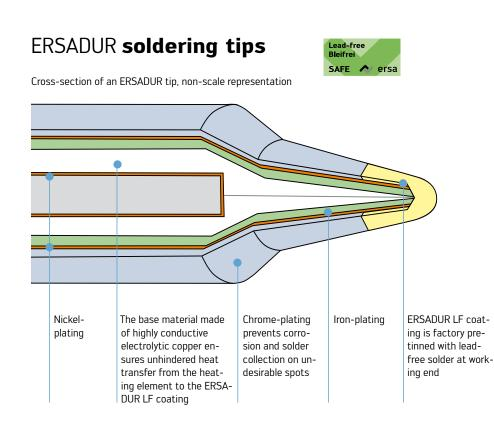
Wide range of special tips online at: www.ersa.com

> The soldering tip is the "heart" of the soldering iron. Its job is to transfer the heat from the heating element via the solder to the solder joint. Depending on the soldering iron and the application, different types of tips are available. Prerequisites for good solder joints are a correct tip shape, perfect heat transfer, an excellent condition of the tip and a reliable stability. In addition, the soldering tip also has to convey the necessary amount of sensitivity back to the operator.

> ERSADUR long-life tips are designed for continuous operation and for high-quality results. They are galvanically plated with an iron coating and protected against corrosion and oxidation by an additional chrome layer. This manufacturing process was developed and is used exclusively by Ersa. The ERSADUR tips' perfect thermal conductivity protects the heating element from overheating and premature wear. Ersa offers a comprehensive range of soldering tips for the diverse requirements.







Special care for soldering tips

Important facts:

- When a soldering tip remains hot for a long period of time, the tip will oxidize or blacken. An oxidized tip will no longer "wet" or melt solder properly.
- The higher the working temperature of the soldering tip, the faster this oxidation will take place and tip lifetime will be shorter.
- Soldering irons that automatically go into a lower "standby" temperature increase tip life.
- 4. The oxidation of the tip will be very rapid if the tip is left "cooking" without molten solder covering the tip end. It happens, for example, if the tip is not wetted with solder right after cleaning it.
- 5. Excessive **mechanical force** during soldering will shorten the tip life.
- 6. Proper care of the tip will greatly **increase tip life.**
- Lead-free soldering requires higher temperatures, is more aggressive to the tip and will always lead to shorter tip life.

Special care:

- Always clean the tip by wiping on a slightly wet sponge after each use. Alternatively, tips can be dry cleaned using the Ersa dry sponge.
- 2. Always put fresh solder onto the end of the tip BEFORE putting the tip back into the iron holder.
- 3. Always use lowest working temperature possible.
- Never leave an iron "cooking" unattended for some time. Always set iron into automatic standby if possible or turn off when not in use.
- 5. Never use excessive mechanical force when soldering.
- Soldering tip oxidation can be easily removed if detected early. Early detection and removal will greatly increase tip life.
- Tip oxidation removal or tip refurbishing is accomplished in 4 consecutive steps:
- Clean on damp sponge,
- Clean with wire brush,
- Use of a tip reactivator chemical
 Retinning using proper flux cored solder wire.



Ersa Dry Sponge

The Ersa Dry Sponge is an alternative to the wet sponge and can be beneficial, especially in lead-free soldering.

In the field of hand soldering a long tip lifetime with continuously good soldering results is essential for the users. Oxidized soldering tips can only slowly melt the solder, which decreases productivity. A soldering tip needs care in order to ensure an efficient process.

Dry cleaning of soldering tips offers substantial advantages. The soldering tips are not cooled abruptly and contaminated tips resulting from dirty sponges are avoided. Due to the slightly abrasive properties of the special wire mesh, passive layers that accumulated on the tip can easily be removed. Tip life is thus increased considerably in lead-free hand soldering.

Large Lead-free Bleifrei selection ranging from 0.2 mm to SAFE \land ersa 25 mm

θ

6

G

Ċ

1

chisel-shaped, 1.2 mm/1.6 mm

0102CDLF24

chisel-shaped, 2.4 mm

1.6

30,5

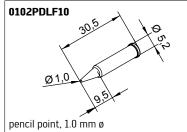
i-CON with i-TOOL soldering iron ■ i-CON1 with i-TOOL soldering iron i-CON2 with i-TOOL soldering iron 0102PDLF02 6 $\alpha 0$ Ø0,2 pencil point, 0.2 mm ø 0102PDLF04L θ 35,1

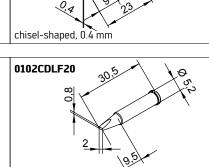
i-CON PICO

i-CON NANO

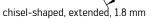
0102PDLF06L Ø0,6

pencil point, extended, 0.6 mm ø



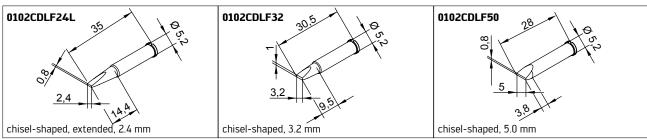


Э



1,8

0102CDLF18L

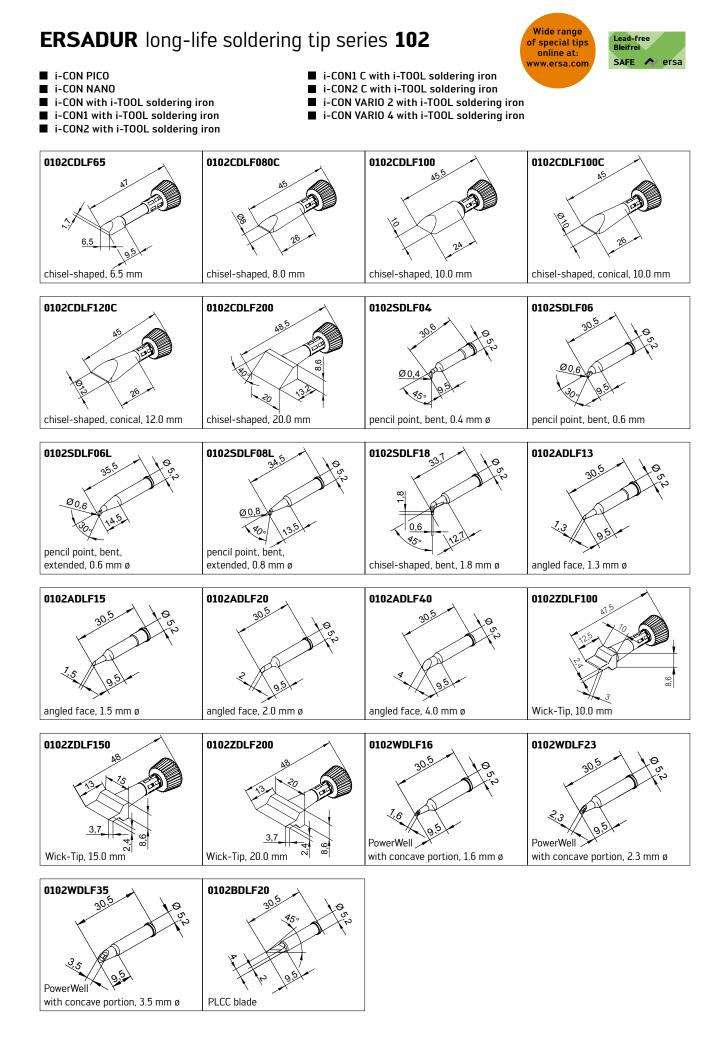


i-CON1 C with i-TOOL soldering iron

ERSADUR long-life soldering tip series 102

- i-CON2 C with i-TOOL soldering iron
- i-CON VARIO 2 with i-TOOL soldering iron
- i-CON VARIO 4 with i-TOOL soldering iron
- 0102PDLF03L 0102PDLF04 θ 34,5 30 Ø0,4 Ø0,3 pencil point, extended, 0.3 mm ø pencil point, 0.4 mm ø 0102PDLF05L 0102PDLF06 34.5 ~ 3Ò Ø0,4 Ø0,5 Ø0,6 ٨. pencil point, extended, 0.5 mm ø pencil point, extended, 0.4 mm ø pencil point, 0.6 mm ø 0102PDLF07 0102PDLF08L 29 Ø0,7 Ø0,8 pencil point, 0.7 mm ø pencil point, extended, 0.8 mm ø φ^{5,} 0102CDLF04 0102CDLF12/ 0102CDLF16 26;
 - chisel-shaped, 2.0 mm

N



ERSADUR long-life soldering tip series 832 and 842

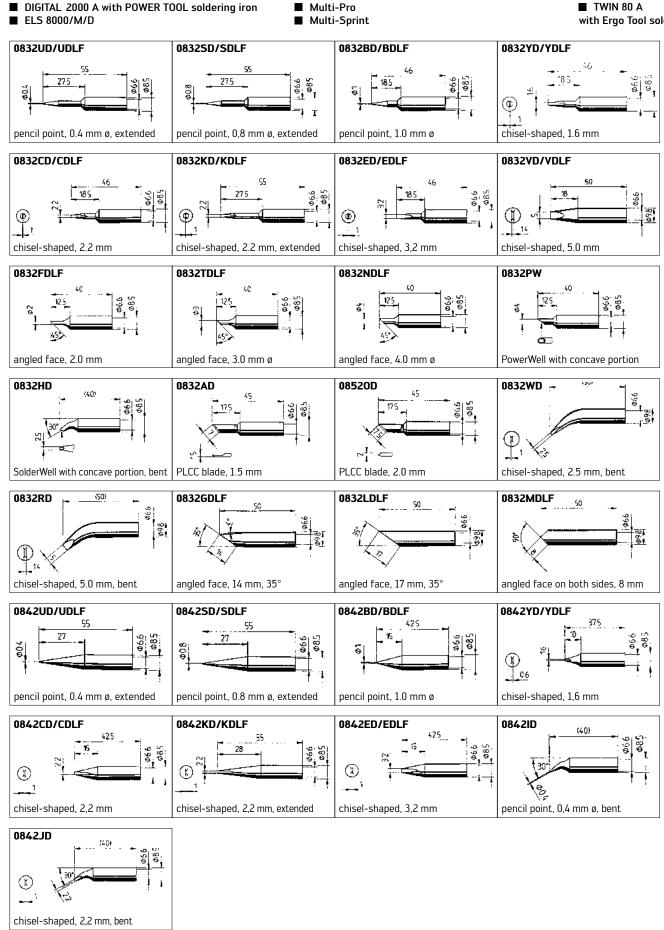
Ersa 15+/25+/35+

MS 6000/MS 8000/D



- MICRO-CON 60 iA with POWER TOOL soldering iron
- Multi-TC RDS 80

with Ergo Tool soldering iron



Dimensions without pre-tinning

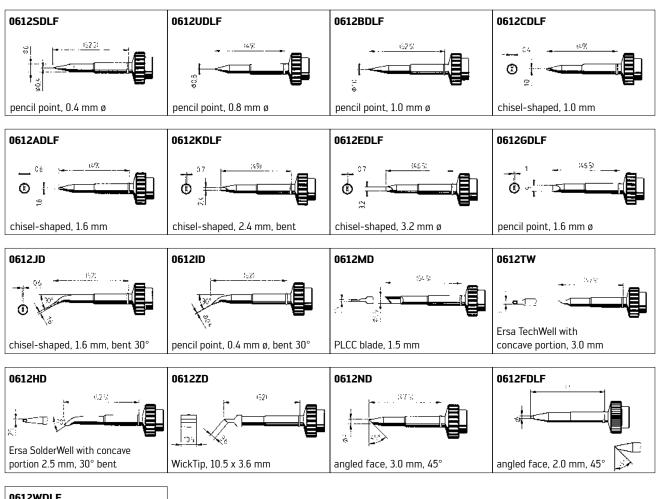
ANALOG 60/60 A

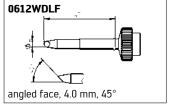
DIGITAL 80 A

ANALOG 80/80 A



- CPS 60.10
- DIGITAL 60 A
- DIGITAL 2000 A with TECH TOOL soldering iron
- MICRO-CON 60 iA with TECH TOOL soldering iron





Desoldering tip series 662



- ELS 8000/M/D
- ELS 8100
- MS 8100D

0662AE	0662BE	0662CE
1.2	1.0	0.8
ERSADUR, 1.2 mm ø (for joints with medium heat requirements)	ERSADUR, 1.0 mm ø (for joints with medium heat requirements)	ERSADUR, 0.8 mm ø (for joints with medium heat requirements)

ERSADUR long-life soldering tip series **212**

- ANALOG 20 A
- DIGITAL 2000 A with MICRO TOOL soldering iron
- MICRO-CON 60 iA with MICRO TOOL soldering iron REWORK 80
- SMT UNIT 60 A/AS TWIN 40 A/AS

SMD 8000

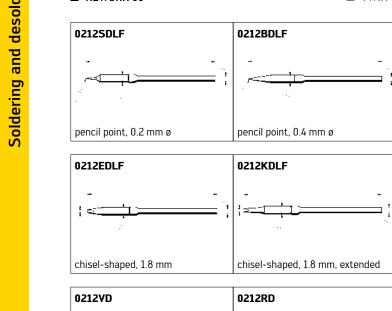


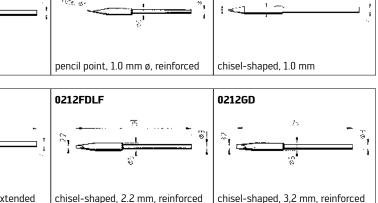
0212ADLF

TWIN 80 A with MICRO TOOL soldering iron

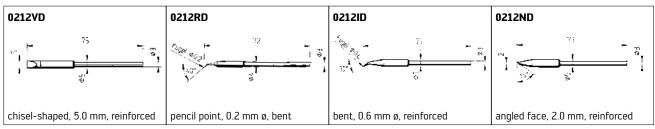
Lead-free Bleifrei

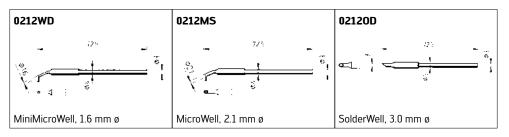
SAFE \land ersa





0212CDLF

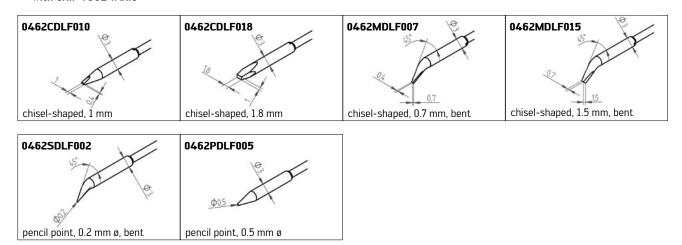


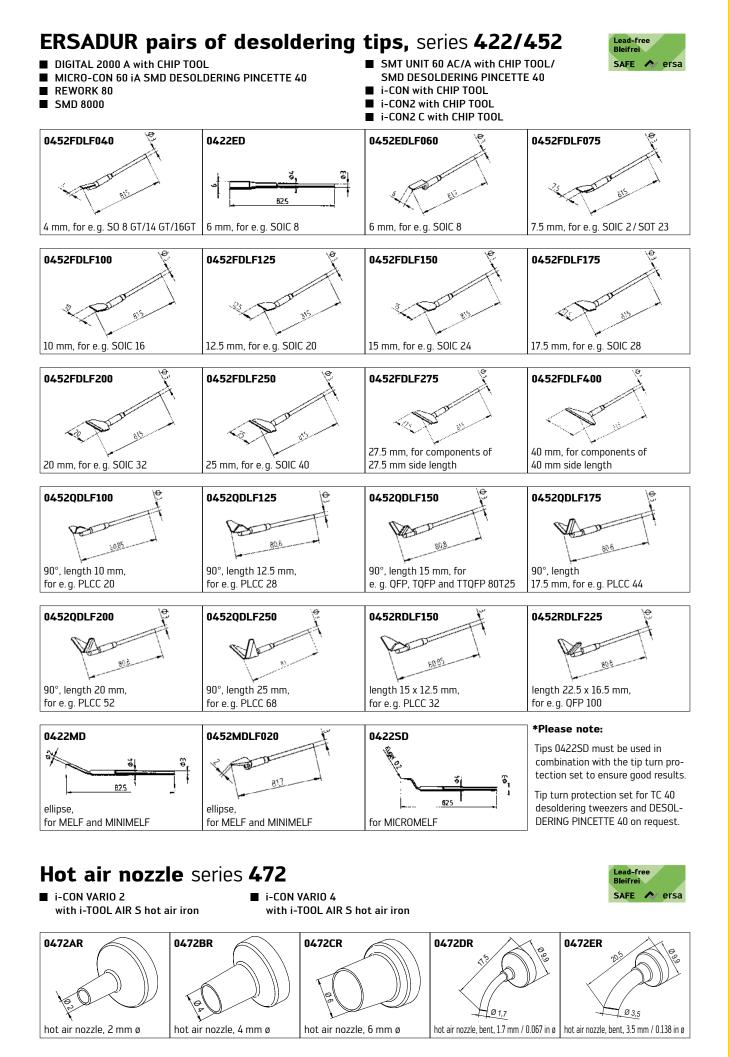


Pairs of desoldering tips, series 462



- i-CON VARIO 2
- i-CON 2 V
- i-CON VARIO 4 with CHIP TOOL VARIO

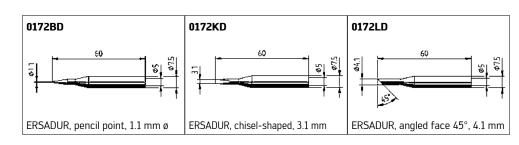




ERSADUR long-life soldering tip series 172

Multitip 25

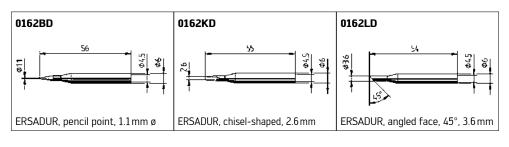




ERSADUR long-life soldering tip series **162**

Multitip 15Tip 260

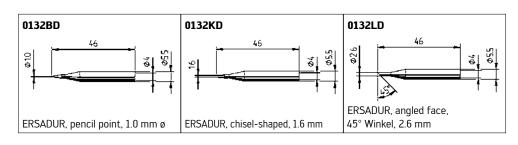




ERSADUR long-life soldering tip series **132**

Multitip 08





Soldering tip series G 072 and G 132

- INDEPENDENT 75 gas soldering iron (series G 072) INDEPENDENT 130 gas
- INDEPENDENT 130 gas soldering iron (series G 132)

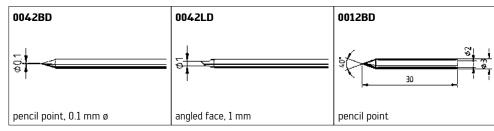
Lead-f Bleifre		
SAFE	~	ersa

0G072CN/0G132CN	0G072KN/0G132KN	0G072AN/0G132AN
chisel-shaped, 1.0 mm	chisel-shaped, 2.4 mm	chisel-shaped, 3.2 mm
0G072VN/0G132VN	0G072BE/0G132BE	0G072HE/0G132HE
chisel-shaped, 4.8 mm	flame nozzle	hot gas nozzle
0G072RE/0G132RE deflector for hot gas nozzle 0G072H shrinkable sleeves	E / 0G132HE to shrink heat	0G072MN/0G132MN

ERSADUR long-life soldering tip series 042 and 012

MINOR S (tips 042) MINITYP S (tip 0012BD)

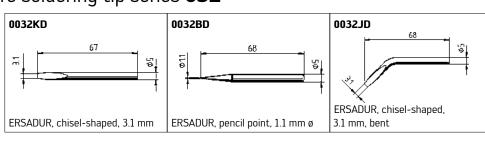




ERSADUR long-life soldering tip series 032



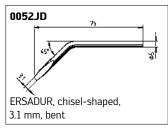
Ersa 30 S



ERSADUR long-life soldering tip series 052

Ersa 50 S





ERSADUR long-life soldering tip series 082

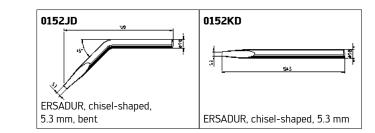
Ersa 80 S 0082JD 0082KD el. SAFE \land ersa ERSADUR, chisel-shaped, ERSADUR, chisel-shaped, 4.8 mm 4.8 mm, bent

ERSADUR long-life soldering tip series 152

Ersa 150 S

Lead-free Bleifrei SAFE \land ersa

Lead-free Bleifrei



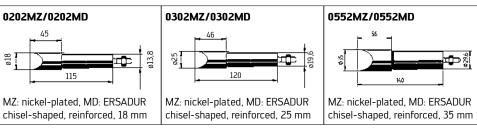
ERSADUR/nickel-plated soldering tip series 202, 302 and 552

ERSA 200 (series 202)

ERSA 300 (series 302)

ERSA 550 (series 552)



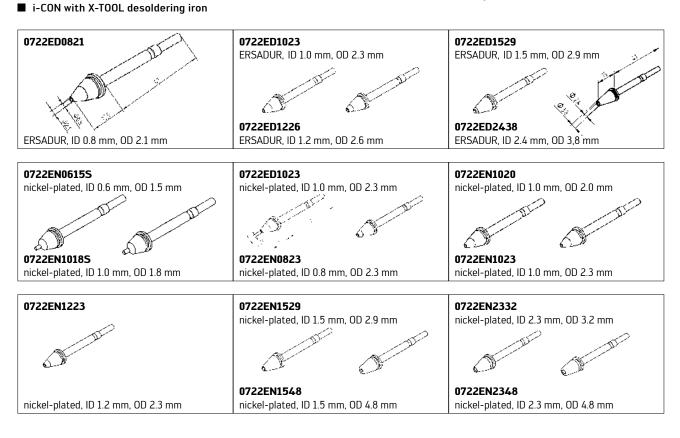


ERSADUR/nickel-plated desoldering tip series 722



- DIGITAL 2000 A with X-TOOL desoldering iron
- XTOOLKIT1

i-CON2 with X-TOOL desoldering iron
 i-CON2 C with X-TOOL desoldering iron



ERSADUR/nickel-plated desoldering tip series 742

Lead-free Bleifrei SAFE ersa

- i-CON VARIO with X-TOOL VARIO desoldering iron
- i-CON 2V

0742ED0616	742ED0819	742ED1023
ø ID 0,6 mm, ø 0D 1,6 mm	ø ID 0,8 mm, ø 0D 1,9 mm	ø ID 1,0 mm, ø 0D 2,3 mm
	I I	· · · · · · · · · · · · · · · · · · ·
0742ED1225	742ED1529	742ED2032
00 25 12 12	Pro	
ø ID 1,2 mm, ø OD 2,5 mm	ø ID 1,5 mm, ø OD 2,9 mm	ø ID 2 mm, ø OD 3,2 mm
0742ED2438		
ø innen 2,4 mm, ø OD 3,8 mm		
]	

Ersa inspection systems

For nearly fifteen years now, thousands of users worldwide have been benefiting from the ability to inspect hidden solder joints with the patented & award-winning ERSASCOPE inspection technology.

Industry experts, including the IPC, approve the great importance of using ERSASCOPE technology for the inspection of hidden solder joints. In combination with X-ray inspection equipment, the ERSASCOPE systems provide the most complete view of potential problems in the production process. ERSASCOPE remains to be the undisputed industry standard for optically inspecting BGAs and other hidden solder joints!

Whether for inspection under Flip-Chips or for inspection where other microscopes cannot see, ERSASCOPE technology offers a significant added value to any quality assurance program.



ERSASCOPE series

"Best in class" optical inspection technology for inspection of hidden solder joints.

The award-winning & patented original ERSASCOPE technology has been further developed in order to meet today's challenges of lead-free soldering and low-profile components.

The ERSASCOPE 1 is a cost effective and economic system for the optical inspection of BGAs and hidden interior solder joints of SMT and THT components in accordance with the new IPC Inspection Standards (see IPC-7095B)

The ERSASCOPE 2 is currently the **only** inspection system worldwide offering exchangeable optical heads for Flip-Chip, CSP, BGA and 0201 optical inspection.

Ersa MOBILE SCOPE

The Ersa MOBILE SCOPE is a compact and handy, portable video microscope to inspect solder joints in electronic production environments. It has been designed for optical inspection and digital image recording including measurements of solder joints on Ball Grid Array (BGA), μ BGA, CSP and Flip-Chip packages.

The Ersa MOBILE SCOPE is also suitable to inspect PCB lands and solder paste prints or for the optical inspection of components on printed circuit boards in Surface Mount Technology (SMT) or in Trough Hole Technology (THT) in general. Its application fields are in quality control, production, laboratories or R&D departments.



90° viewing capability with high magnification for the inspection of all common

ERSASCOPE 2

types of components

Designed to handle low-profile components such as Flip-Chips, μBGAs and CSPs




MOBILE SCOPE Mobile optical inspection system



Ersa IR rework systems

Over the past two decades, rework and repair of electronic assemblies has been one of the most exciting and challenging undertakings in the industry. The PCBs' increasing complexity as well as the advancements in packages has put additional demands on both rework specialists and their equipment. Applications oriented, innovative solutions are the key to success in this demanding field.



Ersa took on the rework challenge almost fifteen years ago when it introduced its first patented medium wavelength infrared rework system, the Ersa IR 500. Today, we are proud to boast one of the world's largest installed equipment bases of over 6,000 systems ranging from smaller benchtop units to larger semi-automated machines. Ersa rework systems have proven themselves to be the undisputed leaders in handling the largest variety of rework applications. From the smallest 0201 up to large SMT connectors, from SMT Flip-Chips to THT Pin Grid Arrays, from BGA on flex circuit to stacked BGAs and from metal shields to plastic processor sockets, the safe IR technology handles it all.

The market leader's complete range of rework products is introduced and described in the Ersa "Rework and Inspection Catalog".

		100 mp. (Br.	1	1.88
	Speichern der Proklam	TIN	📩 😣 🖬	1m
aners Hopingr e Later pun Later	Future par Position 2	Deposition Telavindure Pende P Earleras Pers	Willeton Later Places Southers	
Actorney with Paul	Set Magher	North		Provide and a second se
dates 1	Colors PRODE Artuste	Bild a Politidula		
and a second		/ 181.4		
	14 ma	den int interimente	1*58	
2	<u>د ان </u>		is ≞ninn	<u>s</u> e
ତ * ୯			25 P=1	52 P=1
			2 E	≡ 8
	0.5 0.5			IIIIII <u>E</u> 2
	+ #	•		<u>≞</u> ≲.
Übergrüfe Overlag, were notig kompere, warten suffängabe			• 10	<u>₹</u> 2.
Übernich Crafe, Version			======================================	<u>≞</u> .s.,
Überprüfe Overlag, Were notig kompere, warten auf Engabe		_	======================================	
Überprüfe Overlag, Were notig kompere, warten auf Engabe		🖉 sahaar	======================================	0xpreserver1
Überprüfe Overlag, Were notig kompere, warten auf Engabe		_	======================================	Treesenged 0006.00 1 0006.00 1
Übergrüfe Overlag, were notig kompere, warten suffängabe		🖉 sahaar	======================================	
Desputs Christe, som note bergens som and Engele	Version of the second s	 Aqufrector Brekehnlar Heler üben Trekehnlar Heler unter 	======================================	Diagnosement Diagnosemento Diagno
Desputs Christe, som note bergens som and Engele	Verende Liter: Polonour: Tolonour:	Caphone: Solohdar Mala dan Tolohdar Mala atas: Pariwesar:	======================================	
Ubergonis Contras, science notig Iorrigens, samen auforgade Mesen Mesen	Version of the second s	 Aqufrector Brekehnlar Heler üben Trekehnlar Heler unter 	======================================	
Desports Contra, Low noting tempers, same adrenges Mess Man	Sciences Marine Values 2 Values 2	Garbene Dahabar Nato dan Takabar Nato dan Takabar Nato atas Nationanya Dahabar Naria	======================================	
Carporte Conta, Lan reig Langore, Lann affergate June Main	Verende Liter: Polonour: Tolonour:	Caphone: Solohdar Mala dan Tolohdar Mala atas: Pariwesar:	======================================	

 $\ensuremath{\mathsf{Ersa}}$ HRSoft – comfortable software for process control and documentation



HYBRID REWORK 600/2

Redefinded repair of assemblies – flexible, efficient, automated, safe! The new flagship of Ersa's rework product line with innovative technology



IR/PL 650

DynamicIR heating technology for large boards (460 mm x 560 mm); 9 programmable heating zones with 4,600 W; exact and user-friendly "Auto Pick & Place"





Top-selling rework system with unrivalled price-performance-ratio; DynamicIR heating technology with 1,600 W; suitable for plastic or metal components, highor low-mass SMD or PTH components

Ersa staff training and services



In addition to its comprehensive product range Ersa offers a wide range of services such as staff qualification and training, equipment- and process audits, ramp-up support or equipment capability studies and consultations in special applications. Ersa provides its customers comprehensive possibilities to carry out application tests in the 400 m² Ersa Application and Demo Center.

Staff qualification is extremely important to Ersa. Take advantage of qualified employees yourself and participate in our training and qualification courses. Being a member of the soldering training union "Ausbildungsverbund Lötschulungen" Ersa offers, for example, trainings as Qualified Hand Soldering Specialist/Electronics Production according to uniform standards throughout the year and conducts Know How Seminars on machine and process technology. Please refer to our website or program flyers for further information and current dates.

Training as qualified hand soldering specialist



Your advantages

Well-educated and qualified employees save costs: process deviations can be identified and corrected before they lead to defects avoiding unnecessary rework. Further benefits are the optimal use of materials and reproducible quality. Since the participants are trained according to standardized and approved regulations they will all reach one level, finishing the several day training course with a certified technical and practical exam.

Target group

Electronic production industry, mechanical engineering companies with their own electronic production, prototype and pattern makers. Employees from production departments, quality managers and engineers who are to produce or repair RoHS complying electronic products in the hand soldering process.


Contents

The qualified hand soldering specialist will obtain a basic understanding for hand soldering electronic components – this means he/she will learn to understand the contents of working instructions and to professionally and independently create hand solder joints according to instructions. Material properties will be discussed, and the necessity of a balance between soldering heat requirements and soldering heat resistance will be explained and tested afterwards by the trainees. The trainees will intensify the theoretical and practical knowledge they gained during the training course later in their daily work.

Teaching methods and equipment

Each participant will obtain a hand soldering workplace with ESD equipment. Therefore the courses are limited to max. 10 persons. Furthermore, heating plates, soldering and desoldering stations, one inspection workplace as well as component preparation spots are available. The participants' progress in their capabilities is evaluated and documented during the training course. These practical results are the basis for the admission to the final exams for the qualified hand soldering expert.

Ersa – Europe's largest manufacturer of soldering systems



Being Europe's largest manufacturer of soldering systems Ersa has the most comprehensive product range in the joining technology in electronics production.

In the field of soldering systems, solder paste printers, reflow ovens as well as wave- and selective soldering systems are offered. On account of the close cooperation with many leading manufacturers in global electronic production, our awareness of the stringent demands pertaining to this dynamic industry has been able to grow and to mature over the years.

Reliable processes, lowest defect rates and ever increasing productivity at an extremely economical consumption of resources and very low maintenance costs – these are challenges Ersa machines face every day.

Learn more in one of our soldering machine brochures or on our website.





Screen printing



Reflow soldering

Screen printers

The patented high-end models P1 and S1 of Ersa's VERSAPRINT screen printers offer the user unique advantages with their fully integrated fullarea AOI at line speed after the printing process.

Reflow soldering

Ersa's reflow systems have been in the technological lead for many years already. The Ersa HOTFLOW series convinces with lowest TCO values attained through the systems' unsurpassed thermal performance, highest machine uptimes and lowest operating costs. A number of models differing in process tunnel length, process gas cleaning and conveyor system are available. Reflow programs are quickly and easily generated off-line with the very user-friendly system software and the Autoprofiler.



Wave soldering



Selective soldering


Wave soldering

The POWERFLOW e N2 wave soldering system has been designed for medium-size batches. Due to a minimal dross formation, it provides enormous cost savings. Therefore the POWERFLOW pays off within a very short time, especially at today's raw material prices. Like the high-end model of the successful POWERFLOW line the POWERFLOW e N2 is available with a finger or frame conveyor.

Selective soldering

Having sold and installed VERSAFLOW in-line selective soldering systems worldwide Ersa is both market and technology leader. The modular design of the VERSAFLOW 3 offers virtually unlimited combination possibilities in a "classical production line" whereas the ECOCELL is ideally suited for production islands. The ECOSELECT models are perfect start-up solutions which can be operated as standalone or in-line systems.

Sustainability is an integral part of our corporate culture





Rightfully, our customers expect that we take the extra step, and that is why we have an understanding of quality not permitting any compromises. Permanently monitoring our customers' expectations and matching these to our own strategic objectives defines our target. To achieve our target, we build on consequent quality management as our guiding principle, on comprehensive internal and external certifications as well as on competent, quality-conscious employees.

Our first production plant – a forge hammer mill, which started to produce in 1779 – was operated with water power. This historical industrial landmark is maintained as a visual symbol of a sustainable corporate development.

Sustainability is an integral part of Kurtz Ersa's corporate culture, in our product development and manufacturing processes. In this way we want to contribute our share to sustainably improve the living conditions on our planet earth. The base for the processes' systematic control is our management system. For this reason, we have incorporated the sustainability aspect into this management system, thereby creating the basis so that all our employees are included as well in their daily actions.

The sustainability aspect in our own diverse manufacturing processes is closely monitored with improvements being mandated regularly. Internal and external audits ensure the success of this process.

In the development cycle of our own products, the improvement potential regarding the use of resources is defined already in the equipment specification.

At Kurtz Ersa, the concept of sustainability is taken seriously.

Electronics Production Equipment Presence worldwide



- Local agents
- Other presence

Amerika Ersa North America 1779 Pilgrim Road Plymouth, WI 53073 USA Tel. +1 920 893 3772 from US: 1 800 363 3772 Fax +1 920 893 3322 info-ena@kurtzersa.com

Mexiko Kurtz Ersa, S.A. de C.V. Felipe Angeles No. 52 Col. Bellavista Tacubaya 01140 México, D.F. México from Mexico: 01 800 099 0357 from USA: 1 800 848 5628 from Germany: 0800 188 8932 info-kmx@kurtzersa.com www.ersa.com Asien Ersa Asia Pacific Unit 03-05, 8th Floor One Island South No. 2 Heung Yip Road Wong Chuk Hang Hongkong China Tel. +852 2331 2232 Fax: +852 2758 7749 info-eap@kurtzersa.com

China Ersa Shanghai Room 720, Tian Xiang Building No. 1068 Mao Tai Rd., Shanghai 200336 China Tel. +86 213126 0818 Fax +86 215239 2001 info-eap@kurtzersa.com www.ersa.com Ersa France Division de Kurtz France S.A.R.L. 15 rue de la Sucharde 21800 Chevigny Saint Sauveur France Tel. +33 3 80 56 66 10 Fax +33 3 80 56 66 16 info-efr@kurtzersa.com www.ersa-electronics.fr

Kurtz Holding GmbH & Co. Beteiligungs KG Frankenstraße 2 97892 Kreuzwertheim Germany Tel. +49 9342 807-0 Fax +49 9342 807-404 info@kurtzersa.de www.kurtzersa.de

Ersa GmbH Leonhard-Karl-Str. 24 97877 Wertheim/Germany Tel. +49 9342 800-0 Fax +49 9342 800-127 info@ersa.de www.ersa.com

